2 hours



Cambridge International Examinations

Cambridge International Advanced Subsidiary and Advanced Level

Paper 3 Advanced Practical Skills 1	October/November 2014
PHYSICS	9702/35
CENTRE NUMBER	CANDIDATE NUMBER
CANDIDATE NAME	

Candidates answer on the Question Paper.

Additional Materials: As listed in the Confidential Instructions.

READ THESE INSTRUCTIONS FIRST

Write your Centre number, candidate number and name on all the work you hand in.

Write in dark blue or black pen.

You may use an HB pencil for any diagrams or graphs.

Do not use staples, paper clips, glue or correction fluid.

DO NOT WRITE IN ANY BARCODES.

Answer both questions.

You will be allowed to work with the apparatus for a maximum of one hour for each question.

You are expected to record all your observations as soon as these observations are made, and to plan the presentation of the records so that it is not necessary to make a fair copy of them.

You are reminded of the need for good English and clear presentation in your answers.

Electronic calculators may be used.

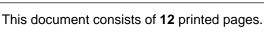
You may lose marks if you do not show your working or if you do not use appropriate units.

Additional answer paper and graph paper should be used only if it becomes necessary to do so.

At the end of the examination, fasten all your work securely together.

The number of marks is given in brackets [] at the end of each question or part question.

For Examiner's Use					
1					
2					
Total					





© UCLES 2014

You may not need to use all of the materials provided.

- 1 In this experiment, you will investigate the motion of masses suspended from springs.
 - (a) (i) Set up the apparatus as shown in Fig. 1.1.

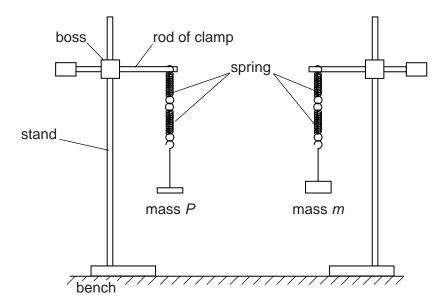


Fig. 1.1

The mass P must be 200 g and must remain constant throughout the experiment.

The mass m should be 250 g.

(ii) Calculate and record (m-P).

$$(m-P) = \dots [1]$$

- (b) (i) Pull both masses down through a short distance. Release both masses at the same time and watch the movement. The two masses will move up and down becoming out of step. After a time the masses will be back in step so that they reach the lowest point together.
 - (ii) Pull both masses down through a short distance. Release both masses at the same time.Start the stopwatch when the masses are back in step and reach the lowest point


together for the **sixth** time.

together for the **first** time.

Measure and record the time t taken for the masses to reach their lowest point

<i>t</i> —	[11]	

(c)										
	Incl	ude values of $\frac{1}{t^2}$ and $(m-P)$ in your table.								
			[10]							
			[10]							
(d)	(i)	Plot a graph of $\frac{1}{t^2}$ on the <i>y</i> -axis against $(m-P)$ on the <i>x</i> -axis.	[3]							
	(ii)	Draw the straight line of best fit.	[1]							
	(iii)	Determine the gradient and <i>y</i> -intercept of this line.								
		gradient =								
		<i>y</i> -intercept =								
		, ,	[2]							



(e) It is suggested that the quantities t, m and P are related by the equation

$$\frac{1}{t^2} = U(m - P) + V$$

where U and V are constants.

Use your answers in **(d)(iii)** to determine the values of U and V. Give appropriate units.

<i>U</i> =	
V=	
	[2]



You may not need to use all of the materials provided.

2	In this	experiment,	you will	investigate	the motion	of a	plastic	cup in	water.


(a)	You have been provided with two plastic cups labelled C and D.
	Cup C has had part of the base removed. Cup D has had all of the base removed.

Measure and record the thickness *x* of the plastic of the two cups.

<i>x</i> =	 1	1	

(b) (i) Place cup C on the grid below and draw around the hole with the pencil.

Use the grid to determine the area A of the hole in cup C.



4 =	cm ² [1]	
` —		

(ii) Estimate the percentage uncertainty in your value of A.

	percentage uncertainty =[1]	
(iii)	Calculate the volume V of the plastic removed to make the hole, where	
	V = Ax.	
	V =[2]	
(iv)	Justify the number of significant figures that you have given for your value of V.	
	[1]	

(c) (i) Using tape, attach the mass to cup C, as shown in Fig. 2.1.

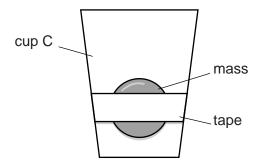


Fig. 2.1

(ii) Hold the cup so that it rests on the surface of the water in the bucket as shown in Fig. 2.2.

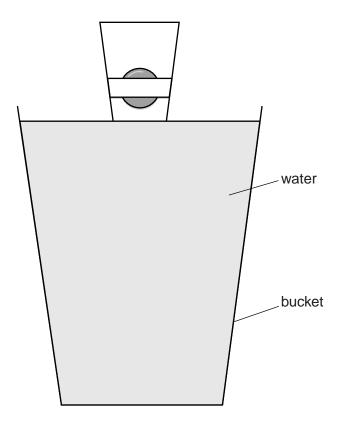


Fig. 2.2

	(iii)	Release bucket.	the cu	p and	measure	the time	e T fo	r the cup	to reach	the b	ottom of	the	
							7	¯=				[1]	
(d)) Rep	oeat (b)(i)	, (b)(iii)	and ((c) for cup	D.							
							A	=		•••••		cm ²	
							ν	′=					
							7	¯=					
												[3]	

(e)	It is	suggested that the relationship between T and V is	
		$T^2 = \frac{k}{V}$	
	whe	ere k is a constant.	
	(i)	Using your data, calculate two values of <i>k</i> .	
		first value of $k = \dots$	
		second value of $k = \dots$	
	(::)	[1]	
	(ii)	Explain whether your results support the suggested relationship.	

(f)	(i)	Describe four sources of uncertainty or limitations of the procedure for this experiment.
		1
		2
		3
		4
		[4]
	(ii)	Describe four improvements that could be made to this experiment. You may suggest the use of other apparatus or different procedures. 1
		2
		2

Permission to reproduce items where third-party owned material protected by copyright is included has been sought and cleared where possible. Every reasonable effort has been made by the publisher (UCLES) to trace copyright holders, but if any items requiring clearance have unwittingly been included, the publisher will be pleased to make amends at the earliest possible opportunity.

Cambridge International Examinations is part of the Cambridge Assessment Group. Cambridge Assessment is the brand name of University of Cambridge Local Examinations Syndicate (UCLES), which is itself a department of the University of Cambridge.