

UNIVERSITY OF CAMBRIDGE INTERNATIONAL EXAMINATIONS General Certificate of Education Advanced Level

CANDIDATE NAME					
CENTRE NUMBER		CANDIDATE NUMBER	Ξ		

5	
5	
W	
W	
6	
4	
∞	
00	

CHEMISTRY 9701/41

Paper 4 Structured Questions

May/June 2012

2 hours

Candidates answer on the Question Paper.

Additional Materials: Data Booklet

READ THESE INSTRUCTIONS FIRST

Write your Centre number, candidate number and name on all the work you hand in.

Write in dark blue or black pen.

You may use a soft pencil for any diagrams, graphs or rough working.

Do not use staples, paper clips, highlighters, glue or correction fluid.

DO NOT WRITE IN ANY BARCODES.

Section A

Answer all questions.

Section B

Answer all questions.

You may lose marks if you do not show your working or if you do not use appropriate units.

A Data Booklet is provided.

At the end of the examination, fasten all your work securely together.

The number of marks is given in brackets [] at the end of each question or part question.

For Exam	iner's Use
1	
2	
3	
4	
5	
6	
7	
8	
Total	

This document consists of 17 printed pages and 3 blank pages.



Section A

Answer all the questions in the spaces provided.

1	(a)	(i)	What is meant by the term lattice energy?
		(ii)	Write an equation to represent the lattice energy of MgO.
			[3]
	(b)		apparatus shown in the diagram can be used to measure the enthalpy change of nation of magnesium oxide, $\Delta H_{\rm f}^{\rm e}({\rm MgO}).$
		List	magnesium ribbon ygen gas small electric heater (to ignite magnesium) the measurements you would need to make using this apparatus in order to calculate (MgO).

For (c) Use the following data, together with appropriate data from the Data Booklet, to calculate a value of $\Delta H_{\rm f}^{\rm e}({\rm MgO})$. Use

Examiner's

lattice energy of MgO(s) -3791 kJ mol⁻¹ enthalpy change of atomisation of Mg $= +148 \, kJ \, mol^{-1}$ electron affinity of the oxygen atom = -141 kJ mol^{-1} electron affinity of the oxygen anion, O⁻ = +798 kJ mol⁻¹

$$\Delta H_{\rm f}^{\rm e}({\rm MgO}) = {\rm kJ \, mol^{-1}}$$
 [3]

(d) Write equations, including state symbols, for the reactions, if any, of the following two oxides with water. Suggest values for the pH of the resulting solutions.

oxide	equation	pH of resulting solution
Na ₂ O		
MgO		

[3]

[Total: 12]

- 2 Nitrogen monoxide, NO, is formed in a reversible reaction when air is heated to the temperature of a car engine.
 - (a) (i) Suggest a 'dot-and-cross' electronic structure for nitrogen monoxide.
 - (ii) The enthalpy change of formation of nitrogen monoxide is +90 kJ mol⁻¹. What is the enthalpy change for the following reaction?

$$2NO(g) \rightarrow N_2(g) + O_2(g)$$
 $\Delta H_r =kJ mol^{-1}$

- (iii) Explain why nitrogen monoxide is formed in the car engine.
- (iv) Using bond enthalpy values from the *Data Booklet* and your answer in (ii) above, calculate a value for the bond energy of nitrogen monoxide.

bond energy =kJ
$$mol^{-1}$$
 [5]

(b) At 800 K, nitrogen monoxide reacts with hydrogen according to the following equation.

equation I
$$2H_2(g) + 2NO(g) \rightarrow 2H_2O(g) + N_2(g)$$

The following table shows how the initial rate of this reaction depends on the partial pressures of the reagents.

experiment	p(H ₂)/atm	p(NO)/atm	initial rate/atms ⁻¹
1	0.64	1.60	1.50 × 10 ⁻⁷
2	0.64	0.80	3.75 × 10 ⁻⁸
3	0.32	1.60	7.50 × 10 ⁻⁸

(i)	Find the order of the reaction with respect to each reactant, explaining how arrive at your answer.	you

(ii)	Write	down	the	rate	equation	and the	units	of the	rate	constant	
۱	•••	VVIIIC	aowii	uic	Idio	cquation	and the	uiiilo	OI LIIC	Idio	CONStant	

The following mechanism has been put forward for this reaction.

step 1 NO + NO
$$\rightarrow$$
 N₂O + O

step 2
$$H_2 + O \rightarrow H_2O$$

step 3
$$H_2 + N_2O \rightarrow N_2 + H_2O$$

- (iii) Show how the overall stoichiometric equation I can be derived from the three equations for the individual steps given above.
- (iv) Suggest which of the three reactions in the mechanism is the rate determining step. Explain your answer.

[8]

(c) The following information on half-reactions relates to the reaction between HNO₃ and an excess of FeSO₄.

$$Fe^{3+} + e^{-} \rightarrow Fe^{2+}$$
 $E^{\circ} = +0.77 \text{ V}$
 $3H^{+} + NO_{3}^{-} + 2e^{-} \rightarrow HNO_{2} + H_{2}O$ $E^{\circ} = +0.94 \text{ V}$

(i) Suggest the formula of the nitrogen-containing final product of this reaction.

 $E^{\Theta} = +0.99 \text{ V}$

(ii) Write an equation for the formation of this nitrogen-containing product.

 $HNO_2 + H^+ + e^- \rightarrow NO + H_2O$

(iii) Nitrogen monoxide forms a dark brown complex with an excess of FeSO₄(aq). What kind of bonding is involved in the complex formation?

(iv) Suggest a formula for this complex.

[4]

[Total: 17]

3 Indigo is the dye used in blue jeans. Although originally extracted from plants of the type *indigofera*, it is now almost entirely made artificially.

Indigo is insoluble in water but this disadvantage can be overcome by converting it into the water-soluble colourless leuco-indigo. If cloth soaked in a solution of leuco-indigo is left to dry in the air, the leuco-indigo is converted into the insoluble blue indigo, which is precipitated out onto the fibres of the cloth.

(a)	(i)	Give the molecular formula of indigo.	
	(ii)	Name three functional groups in indigo.	
			 [3]
(b)	(i)	What type of reaction is the conversion of indigo into leuco-indigo?	
	(ii)	Suggest a laboratory reagent for this reaction.	
			 [2]

(c) Suggest **two** chemical tests that could be used to distinguish between indigo and leuco-indigo. Write your answers in the following table.

test	reagents and conditions	observation with indigo	observation with leuco-indigo
1			
2			

[5]

		1
(d)		en indigo is heated with hydrogen and a nickel catalyst, compound ${\bf A}$, ${\bf C}_{16}{\bf H}_{28}{\bf N}_2{\bf O}_2$, is ned.
	(i)	Suggest a structure for A .
	(ii)	Calculate the volume of hydrogen, measured at room temperature and pressure, that would have been absorbed if 2.50 g of indigo had undergone this reaction.
		volume =dm ³ [3]
(e)	Sug	gest the structure of the product formed when indigo reacts with an excess of Br ₂ (aq).
		[3]
		[Total: 16]

(a)	(i)	Describe and explain the trend in the volatilities of the Group IV chlorides ${\rm CC}l_4$, ${\rm GeC}l_4$ and ${\rm PbC}l_4$.
	(ii)	Describe and explain the reactions, if any, of these chlorides with water. Write equations for any reactions that occur.

[7]

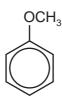
4

[Total: 11]

- **(b)** SnO₂ and PbO₂ react with acids in different ways.
 - SnO₂ reacts with concentrated sulfuric acid to form a colourless solution with no evolution of gas.
 - PbO₂ reacts with concentrated sulfuric acid to give a white solid, **B**, and oxygen gas.
 - PbO_2 reacts with cold concentrated hydrochloric acid to give a yellow solution containing the $[PbCl_6]^{2-}$ ion, with no evolution of gas.
 - Warming this yellow solution causes the evolution of Cl_2 gas, leaving a colourless solution which on cooling in ice precipitates a white solid, C.

(i)	Identify the two white solids, B and C , mentioned above.	
	В	
	C	
(ii)	Suggest an equation for each of the four reactions described above.	
		 [4]

5 (a) Methoxybenzene reacts with Br₂(aq) in a similar manner to phenol.



methoxybenzene

(i) Draw the structural formula of the product of the reaction between methoxybenzene and an excess of bromine.

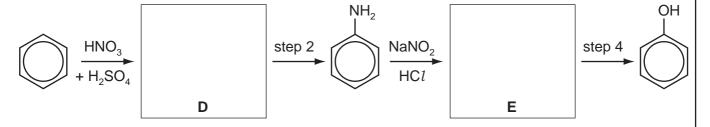
(ii) Suggest a chemical reaction you could use to distinguish between methoxybenzene and phenol. State the reagent, describe the observations you would make, and give an equation for the reaction.

observation

equation

[4]

(b) Phenol can be synthesised from benzene by the following route.



- (i) Suggest structures for compounds **D** and **E** and draw them in the boxes above.
- (ii) Suggest reagents and conditions for

step 2,

step 4.

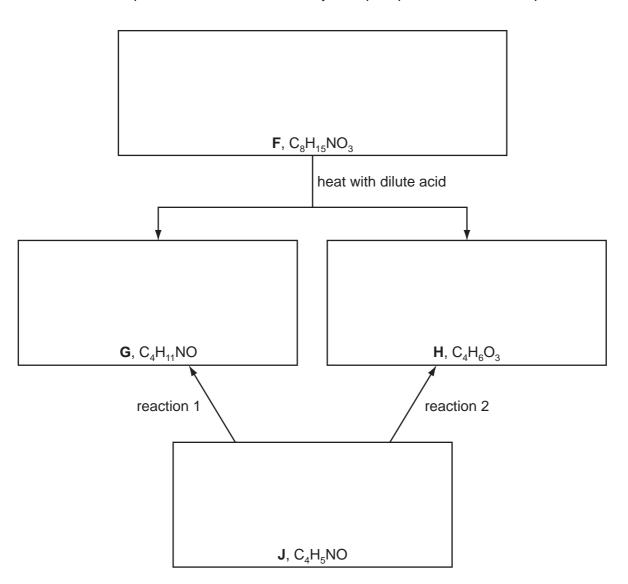
[4]

(c) The following chart shows some reactions of compound ${\bf F}$ which is a neutral compound.

G forms a salt with dilute H₂SO₄, whereas **H** forms a salt with NaOH(aq).

Both **G** and **H** can be obtained from compound **J** by separate one-step reactions (reaction 1 and reaction 2 below).

All four compounds **F**, **G**, **H** and **J** form a yellow precipitate with alkaline aqueous iodine.



- (i) Suggest structures for **F**, **G**, **H** and **J**, and draw them in the boxes above.

[Total: 14]

[6]

Section B

Answer all the questions in the spaces provided.

6	•	reactions responsible for growth and repair in the human body, amino acids react or to form polymers known as proteins.
	(a) (i)	What type of reaction is this polymerisation?
	(ii)	From stocks of glycine and alanine, it is possible to make the dipeptide gly-ala. Using the same three-letter abbreviations for the amino acids, give the structures of all other possible dipeptides that can be made from these stocks of amino acids.
		[3]
	(b) (i)	DNA consists of a double helix formed by two strands held together by hydrogen bonds between base pairs. Sketch a section of DNA showing two base pairs, using blocks for the various components. You should label all of the components.
	(ii)	Suggest what the effect on DNA replication would be if the hydrogen bonds between the strands were replaced by stronger bonds, e.g. covalent bonds.
		[4]

For	
Examiner's	;
Use	

(c) Some diseases, such as sickle-cell anaemia, are caused by mutation resulting in a change in the triplet code.

(i)	Explain why some changes in the triplet code do not result in a change in the primary structure of a protein.
(ii)	Suggest what change in the tertiary structure of a protein would result from a mutation that replaced aspartic acid with glycine.
	$H_{2}N$ — CH — C — OH CH_{2} $H_{2}N$ — CH_{2} — $CO_{2}H$ C = O OH

aspartic acid glycine

(iii) Sometimes a mutation can result in the *deletion* of a single base in DNA (or RNA). Explain why this is likely to have more serious consequences for the protein than the *replacement* of one base by another.

[3]

[Total: 10]

For
Examiner's
1100

7 The analysis of a protein may be carried out by breaking it down into its amino acids. These can then be separated by a process called electrophoresis.

• • • • • • • • • • • • • • • • • • • •		in bo coparated by	a process canea c	olooti opiiloi oolo.		
(a)	The	e structures of glyci	ine, lysine and glu	ıtamic acid at pH 7	are shown.	
	(glycine	$H_3N^+CH_2CO_2^-$			
	I	ysine	H ₃ N+CH(CH ₂ CH	₂ CH ₂ CH ₂ NH ₃ +)CO ₂	_	
	(glutamic acid	H ₃ N+CH(CH ₂ CH	₂ CO ₂ -)CO ₂ -		
	the				e the likely position of aining these amino ac	
	+				_	
L			start	point		_
						[3]
(5)	suc the	th as hexane. They mixture with portion	may be extracted may be extracted ons of hexane and ution of a compou	ed from an aqueous separating the two and between two so	n water and in organic s is reaction mixture by to layers. Industrial partition	shaking
	(ii)	One of the concer	ns about organic p d chain and beco	oollutants, such as	pesticide residues, is t n human breast milk.	hat they
						[3]

(c) Propene was treated with bromine in the presence of chloride ions and the product analysed using mass spectrometry.

A group of peaks was found in the range m/e 156–160 with the following relative heights.

m/e	relative height
156	3
158	4
160	1

(i)	Identify the species responsible for each of these peaks.
	156
	158
	160
A la	arge peak was present in the spectrum with a m/e value of less than 20.
(ii)	Suggest the <i>m</i> / <i>e</i> value for the peak and the species that produced it.
	<i>m</i> /e
	species
	[4]
	[Total: 10]

8 Some of the most commonly used polymers are formed by the polymerisation of ethene, C₂H₄. The presence of side-chains affects the bulk properties of an addition polymer. Unbranched polymers pack closer together than polymers with several side-chains.

Poly(ethene) exists in two different forms LDPE (low density poly(ethene)) which has lots of side-chains, and HDPE (high density poly(ethene)) in which there are fewer and shorter side-chains.

	e-chains.
(a)	Explain with the aid of sketches why the presence of side-chains causes a difference in density in poly(ethene).
	[2]
(b)	By reference to the type of bonding between the poly(ethene) chains, explain why LDPE has a lower melting point that HDPE.
	[2]
(c)	Polymerisation can take place by two different methods depending on the monomers involved. The two methods are addition and condensation. Give two differences between the methods.
	1
	2
	[2]

(d) There has been a great deal of commercial interest in the development of polymers that can conduct electricity and/or emit light. A length of one such polymer is shown.

For Examiner's Use

(i)	Suggest how this polymer conducts electricity.
(ii)	Suggest the molecular geometry required for this molecule to conduct.
	Explain your answer.
(iii)	What is the empirical formula of this polymer?
	[4]
	[Total: 10]

BLANK PAGE

BLANK PAGE

BLANK PAGE

Permission to reproduce items where third-party owned material protected by copyright is included has been sought and cleared where possible. Every reasonable effort has been made by the publisher (UCLES) to trace copyright holders, but if any items requiring clearance have unwittingly been included the publisher will be pleased to make amends at the earliest possible opportunity.

University of Cambridge International Examinations is part of the Cambridge Assessment Group. Cambridge Assessment is the brand name of University of Cambridge Local Examinations Syndicate (UCLES), which is itself a department of the University of Cambridge.