

Cambridge International AS & A Level

BIOLOGY 9700/32

Paper 3 Advanced Practical Skills 2

May/June 2020

CONFIDENTIAL INSTRUCTIONS

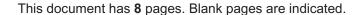
This document gives details of how to prepare for and administer the practical exam.

The information in this document and the identity of any materials supplied by Cambridge International are confidential and must NOT reach candidates either directly or indirectly.

The supervisor must complete the report at the end of this document and return it with the scripts.

INSTRUCTIONS

If you have any queries regarding these confidential instructions, contact Cambridge International stating the centre number, the syllabus and component number and the nature of the query.
 email info@cambridgeinternational.org
 phone +44 1223 553554



General information about practical exams

Centres must follow the guidance on science practical exams given in the Cambridge Handbook.

Safety

Supervisors must follow national and local regulations relating to safety and first aid.

Only those procedures described in the question paper should be attempted.

Supervisors must inform candidates that materials and apparatus used in the exam should be treated with caution. Suitable eye protection should be used where necessary.

The following hazard codes are used in these confidential instructions, where relevant:

C corrosive
 HH health hazard
 F flammable
 MH moderate hazard
 T acutely toxic
 O oxidising

N hazardous to the aquatic environment

Hazard data sheets relating to substances used in this exam should be available from your chemical supplier.

Before the exam

- The packets containing the question papers must **not** be opened before the exam.
- It is assumed that standard school laboratory facilities, as indicated in the *Guide to Planning Practical Science*, will be available.
- Spare materials and apparatus for the tasks set must be available for candidates, if required.

During the exam

- It must be made clear to candidates at the start of the exam that they may request spare materials and apparatus for the tasks set.
- Where specified, the supervisor must perform the experiments and record the results as instructed.
 This must be done out of sight of the candidates, using the same materials and apparatus as the candidates.
- Any assistance provided to candidates must be recorded in the supervisor's report.
- If any materials or apparatus need to be replaced, for example, in the event of breakage or loss, this must be recorded in the supervisor's report.

After the exam

- The supervisor must complete a report for each practical session held and each laboratory used.
- Each packet of scripts returned to Cambridge International must contain the following items:
 - the scripts of the candidates specified on the bar code label provided
 - the supervisor's results relevant to these candidates
 - the supervisor's reports relevant to these candidates
 - seating plans for each practical session, referring to each candidate by candidate number
 - the attendance register.

Specific information for this practical exam

During the exam, the supervisor or other competent biologist (**not** the invigilator) should obtain the results specified on the supervisor's report by following the relevant steps in the question paper. The results should be recorded in the space provided on the supervisor's report.

Organisation of the exam

- Half the candidates should start on Question 1 and the other candidates should start on Question 2.
- For Question 1, each candidate must have uninterrupted use of a microscope for at least 55 minutes.

Materials to be supplied by Cambridge International

None

Materials and apparatus for Question 1

Each candidate will need:

materials and apparatus for each candidate	quantity	1
2 pieces of onion in a beaker or container covered with distilled water, labelled X , provided at room temperature (see Preparation of materials)		
4.0% sodium chloride solution in a beaker or container, labelled S , provided at room temperature (see Preparation of materials)	50 cm ³	
Distilled water in a beaker or container, labelled W , provided at room temperature	50 cm ³	
Beaker, maximum capacity 100 cm ³	5	
Measuring cylinder, 10 cm ³	2	
Beaker or container, capacity approximately 100 cm ³ , labelled For waste	1	
Glass pipette with teat or plastic pipette	5	
Microscope slide and coverslip	1	
Scalpel	1	
Forceps	1	
Mounted needle	1	
White tile	1	
Paper towels	10	
Glass marker pen, permanent	1	
Suitable eye protection	1	
Microscope with: an eyepiece lens, ×10 magnification a low-power objective lens, ×10 magnification a high-power objective lens, ×40 magnification 	1 between 2	

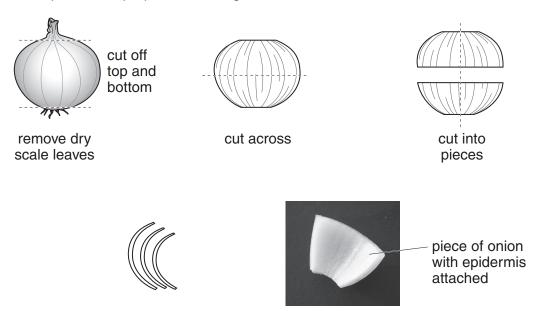
Preparation of materials

All materials must be made up on the day of the exam.

X, two pieces of white onion in distilled water.

This must be prepared at least one hour before the exam.

White onion pieces are prepared as in Fig. 1.1.



separate pieces of onion with fingers or forceps and throw away any pieces too small to remove epidermis (but leave epidermis attached to the pieces given to candidates)

Fig. 1.1

• **S**, 4.0% sodium chloride solution.

This is prepared by putting 4g of sodium chloride into $80\,\mathrm{cm}^3$ of distilled water and making up to $100\,\mathrm{cm}^3$ with distilled water.

Microscope

Any lenses which are **not** x10 or x40 should be removed or replaced.

For each candidate:

- the microscope must be set up on low power
- the slide must not be on the stage of the microscope.

Materials and apparatus for Question 2

Each candidate will need:

materials and apparatus for each candidate	quantity	1
Transparent ruler showing mm	1	
Clean, dry microscope slides	4	
Pieces of paper in a dry container, labelled P (see Preparation of materials)	6	
Adhesive tape, at least 10 cm in length	2 pieces	
Water coloured with food dye, in a beaker of maximum capacity 100 cm ³ , labelled R , provided at room temperature (see Preparation of materials)	1	
Beaker or container, maximum capacity 100 cm ³	1	
Stop-clock or timer showing seconds	1	

Preparation of materials

- P, 6 pieces of paper in a dry container.
 - Each piece of paper can be cut from any type of plain paper, e.g. printer paper, writing paper.
 - Each piece of paper must be cut, so it is narrower than the width **and** longer than the length of the microscope slides provided, as shown in Fig. 1.2.

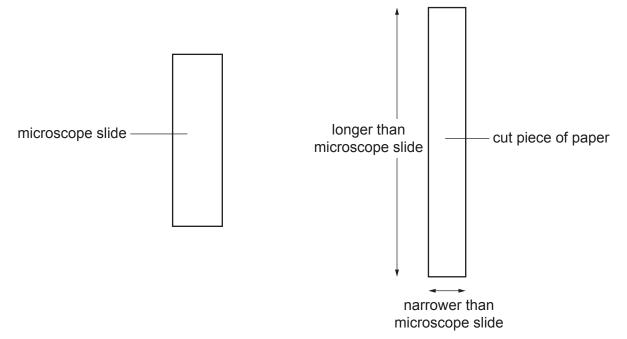


Fig. 1.2

R, water coloured with food dye.

This is prepared by putting enough food dye into water to produce an intense colour. Any colour of food dye may be used. Put the coloured water into a 100 cm³ beaker to a depth of approximately 1 cm.

Permission to reproduce items where third-party owned material protected by copyright is included has been sought and cleared where possible. Every reasonable effort has been made by the publisher (UCLES) to trace copyright holders, but if any items requiring clearance have unwittingly been included, the publisher will be pleased to make amends at the earliest possible opportunity.

To avoid the issue of disclosure of answer-related information to candidates, all copyright acknowledgements are reproduced online in the Cambridge Assessment International Education Copyright Acknowledgements Booklet. This is produced for each series of examinations and is freely available to download at www.cambridgeinternational.org after the live examination series.

Cambridge Assessment International Education is part of the Cambridge Assessment Group. Cambridge Assessment is the brand name of the University of Cambridge Local Examinations Syndicate (UCLES), which itself is a department of the University of Cambridge.

© UCLES 2020 9700/32/CI/M/J/20

Supervisor's report

Syllabus and component number

9	7	0	0	1	3	2

Centre number

Centre name	 	 	

Time of the practical session

Laboratory name/number

Give details of any difficulties experienced by the centre or by candidates (include the relevant candidate names and candidate numbers).

You must include:

- any difficulties experienced by the centre in the preparation of materials
- any difficulties experienced by candidates, e.g. due to faulty materials or apparatus
- any specific assistance given to candidates.

Temperature of exam room°C Result for Question 1(a)(ii)
Results for Question 1(a)(iii)
Declaration
1 Each packet that I am returning to Cambridge International contains the following items:
the scripts of the candidates specified on the bar code label provided
the supervisor's results relevant to these candidates
the supervisor's reports relevant to these candidates
seating plans for each practical session, referring to each candidate by candidate number
the attendance register
Where the practical exam has taken place in more than one practical session, I have clearly labelled the supervisor's results, supervisor's reports and seating plans with the time and laboratory name/number for each practical session.
3 I have included details of difficulties relating to each practical session experienced by the centre or by candidates.
4 I have reported any other adverse circumstances affecting candidates, e.g. illness, bereavemen or temporary injury, directly to Cambridge International on a <i>special consideration form</i> .
Signed (supervisor)

© UCLES 2020 9700/32/CI/M/J/20

Name (in block capitals)