

## **Cambridge International Examinations**

Cambridge International General Certificate of Secondary Education

CANDIDATE NAME				
CENTRE NUMBER		CANDIDATE NUMBER		

### **CAMBRIDGE INTERNATIONAL MATHEMATICS**

0607/32

Paper 3 (Core)

October/November 2018

1 hour 45 minutes

Candidates answer on the Question Paper.

Additional Materials: Geometrical Instruments

**Graphics Calculator** 

### **READ THESE INSTRUCTIONS FIRST**

Write your Centre number, candidate number and name on all the work you hand in.

Write in dark blue or black pen.

Do not use staples, paper clips, glue or correction fluid.

You may use an HB pencil for any diagrams or graphs.

DO NOT WRITE IN ANY BARCODES.

### Answer all the questions.

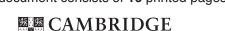
Unless instructed otherwise, give your answers exactly or correct to three significant figures as appropriate. Answers in degrees should be given to one decimal place.

For  $\pi$ , use your calculator value.

You must show all the relevant working to gain full marks and you will be given marks for correct methods, including sketches, even if your answer is incorrect.

The number of marks is given in brackets [] at the end of each question or part question.

The total number of marks for this paper is 96.



International Examinations

## Formula List

Area, A, of triangle, base b, height h.

 $A = \frac{1}{2}bh$ 

Area, A, of circle, radius r.

 $A = \pi r^2$ 

Circumference, C, of circle, radius r.

 $C = 2\pi r$ 

Curved surface area, A, of cylinder of radius r, height h.

 $A=2\pi rh$ 

Curved surface area, A, of cone of radius r, sloping edge l.

 $A = \pi r l$ 

Curved surface area, A, of sphere of radius r.

 $A = 4\pi r^2$ 

Volume, V, of prism, cross-sectional area A, length l.

V = Al

Volume, V, of pyramid, base area A, height h.

 $V = \frac{1}{3}Ah$ 

Volume, V, of cylinder of radius r, height h.

 $V = \pi r^2 h$ 

Volume, V, of cone of radius r, height h.

 $V = \frac{1}{3} \pi r^2 h$ 

Volume, V, of sphere of radius r.

 $V = \frac{4}{3} \pi r^3$ 

# Answer all the questions.

1	(a)	Her	e is a lis	t of num	bers.					
				8	10	14	17	20	25	
		Froi	m this li	st, write	down					
		(i)	an odd	number	,					
		(ii)	a multi	iple of 7,						[1]
	(	(iii)	a squa	re numbe	er.					[1]
	(b)	Her	e are the	e first fou	ır numbers iı	n a sequence.				[1]
					8	11	14	17		
		Wri	te down	the next	two terms in	n this sequen	ce.			
	(c)	Wri	te 3658	correct	to the neares	st 100.			,	[2]
	(d)	Wri	te 68.43	7						[1]
		(i)	correct	t to 2 dec	imal places,					
		(ii)	correct	t to 3 sig	nificant figu	res.				
	(e)		s=2n							[1]
		Fino	d the val	ue of s v	when $m = 4.8$	R = 1.6	•			
	(f)	Cha	inge 2.3	kilometr	es into metro	es.		s =		[2]
										m [1]

2 A school shop sells the following.

	Cost (cents)
Pencil	12
Sharpener	25
Eraser	10
Ruler	30

(a) Gigue buys 3 pencils and 1 sharpener.  Work out how much he spends.  (b) The cost of a ruler is increased by 20%.  Work out the new cost of a ruler.	
Work out how much he spends.  (b) The cost of a ruler is increased by 20%.	
(b) The cost of a ruler is increased by 20%.	
<b>(b)</b> The cost of a ruler is increased by 20%.	
<b>(b)</b> The cost of a ruler is increased by 20%.	
<b>(b)</b> The cost of a ruler is increased by 20%.	
<b>(b)</b> The cost of a ruler is increased by 20%.	a anta [2
	cents [2
Work out the new cost of a ruler.	
	cents [2
(c) In a sale, the cost of a sharpener is reduced to 19 cents.	
Work out the percentage reduction.	

.....% [2]

3 Some students were asked to choose their favourite colour of candy.

All their choices are shown in the table.

Favourite colour	Red	Blue	Yellow	Green	Orange
Number of students	6	5	2	2	3

(	$(\mathbf{a})$	Find	the	number	of	students	that	were	asked

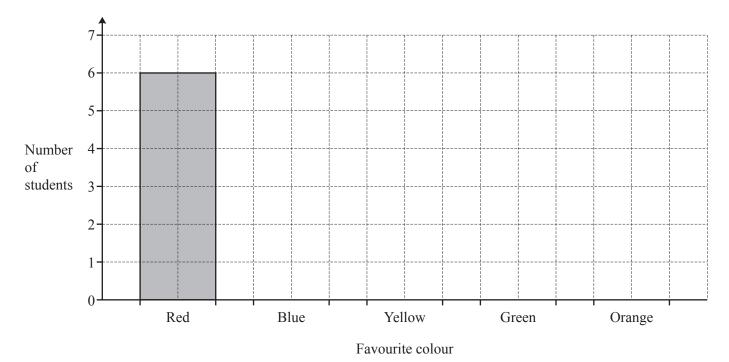
[	1		
---	---	--	--

**(b)** One of these students is chosen at random.

Find the probability that their favourite colour of candy is blue.

[1]
-----

(c) Complete the bar chart.



[2]

	ere are 36 cars altogether in a car park. ere are 11 black cars, 10 red cars and the rest of the cars are blue.	
(a)	Work out the number of blue cars.	
(b)	Write down the fraction of cars in the car park that are black.	[1]
		[1]
(c)	The information is to be shown in a pie chart.	
	Work out the sector angle for red cars.	
		[2]

# VRIEND

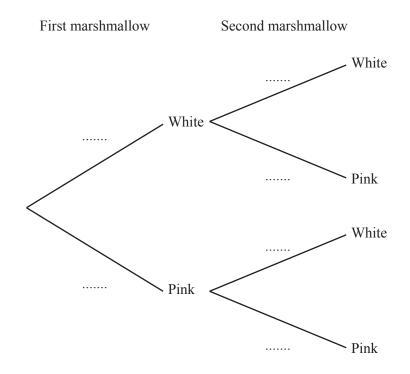
From the letters above, write down all the letters that have

	(i)	line symmetry,	
	(ii)	rotational symmetry,	[2]
	(iii)	both line symmetry and rotational symmetry,	[2]
	(iv)	neither line symmetry nor rotational symmetry.	[1]
			[1]
<b>(b)</b>	On	a poster, the letter <b>I</b> is a rectangle of width 2 cm and height 11 cm.	
	(i)	Work out the perimeter of the letter ■.	
	(ii)		[1]
		cm <sup>2</sup>	[1]

6 A bag contains 15 marshmallows. 8 of these are white and 7 are pink.

Terry picks a marshmallow at random from the bag and eats it. He then picks a second marshmallow at random from the bag and eats it.

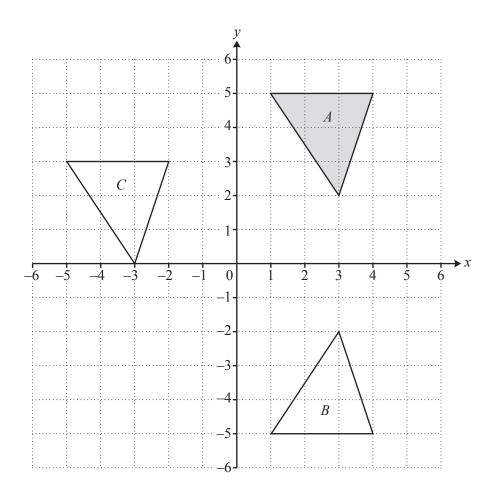
(a) Complete the probability tree diagram.



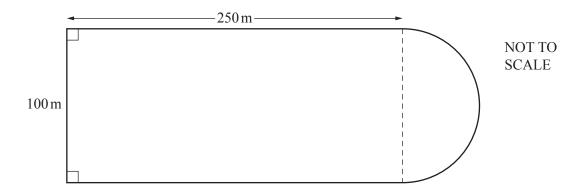
[3]

**(b)** Find the probability that both marshmallows were white.

.....[2]



(a)	Describe fully the <b>single</b> transformation that maps triangle $A$ onto triangle $B$ .	
(b)	Describe fully the <b>single</b> transformation that maps triangle $A$ onto triangle $C$ .	
		[2]
(c)	On the grid, draw the image of triangle $A$ after a rotation of 180° about the origin. Label this image $D$ .	[2]
(d)	Describe fully the <b>single</b> transformation that maps triangle $C$ onto triangle $D$ .	



The diagram shows a rectangle joined to a semicircle. There is a path along the perimeter of this shape.

(a) Show that the length of the path is 757 m, correct to the nearest metre.

		[3]
(b)	Maggie runs around the path at a speed of 220 metres per minute.	
	Work out how long it takes Maggie to run around the path. Give your answer in minutes.	
		min [1]
(c)	Jack takes 10 minutes to walk around the path.	
	Work out his average speed in km/h.	
(d)	Work out the <b>total</b> area enclosed by the path.	km/h [3]
( )	J 1	
		m <sup>2</sup> [3]
(e)	The area inside the path is covered with grass.	

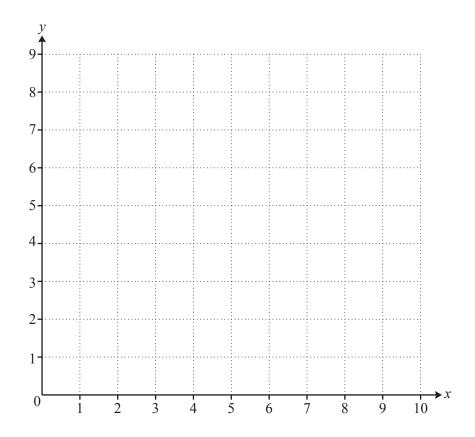
**\$.....**[1]

© UCLES 2018 0607/32/O/N/18

Grass cost \$0.29 for one square metre.

Work out the **total** cost for the grass.

9 The diagram shows a 1cm<sup>2</sup> grid.



(a)	On the grid, plot the points $R(2, 2)$ , $S(8, 2)$ and $T(8, 8)$ .
	Join these points to form a right-angled triangle.

[2]

(b) Find

(i) the length of RS,

cm [	1
------	---

(ii) the area of the triangle,

cm <sup>2</sup>	Г1Т
	L±J

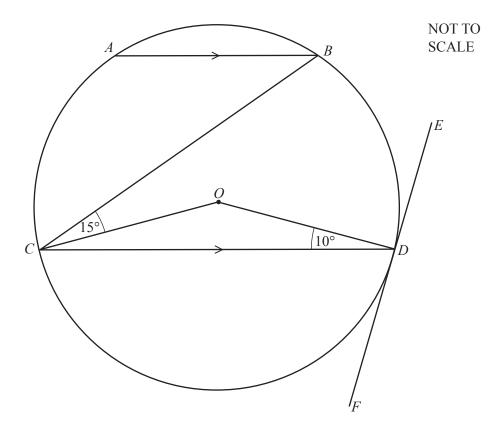
(iii) the gradient of RT.

(c) Find the co-ordinates of the midpoint of RT.

**(d)** Write down the equation of the line *ST*.

	[	1		
--	---	---	--	--

10 (a)



The diagram shows a circle, centre O. AB and CD are parallel chords and the line EDF is a tangent to the circle at D. Angle  $ODC = 10^{\circ}$  and angle  $OCB = 15^{\circ}$ .

Find the size of

(i) angle *ODE*,

Angle *ODE* = .....[1]

(ii) angle CDF,

Angle  $CDF = \dots [1]$ 

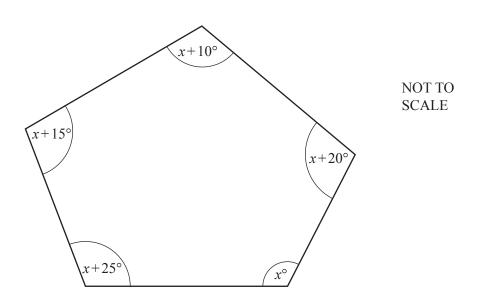
(iii) angle COD,

Angle  $COD = \dots$  [2]

(iv) angle CBA.

Angle  $CBA = \dots$  [1]

**(b)** 

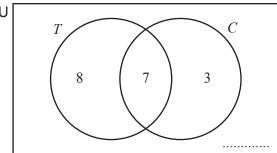


The diagram shows a pentagon.

Find the value of x.

$$x =$$
 [3]

11 The Venn diagram shows the number of students in a class wearing a T-shirt, T, or a cardigan, C.



(a)	There are 20 students in total in the class.
	Complete the Venn diagram. [1]
(b)	Find the probability that one of these students, chosen at random, wears
	(i) both a T-shirt and a cardigan,
	[1]
	(ii) a T-shirt but not a cardigan.
	[1]
(c)	Find $n(T)$ .
	[1]
(d)	On the Venn diagram, shade $C \cap T'$ . [1]
(a)	T = 5R - S
	Find the value of $T$ when $R = 3$ and $S = 4$ .
	$T = \dots [2]$
(b)	Simplify fully.
	(i) $3a-6b+2a-b$
	[2]
	10x

.....[1]

© UCLES 2018 0607/32/O/N/18

**12** 

(c) Solve.
------------

(i) 
$$\frac{x}{2} = 5$$

$$x = \dots [1]$$

(ii) 
$$7x + 2 = 51$$

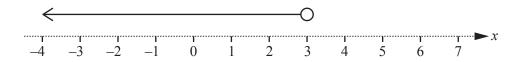
$$x =$$
.....[2]

(d) Expand the brackets and simplify.

$$4(x+2)+2(2x+1)$$

.....[2]

(e) Write down the inequality shown by this number line.

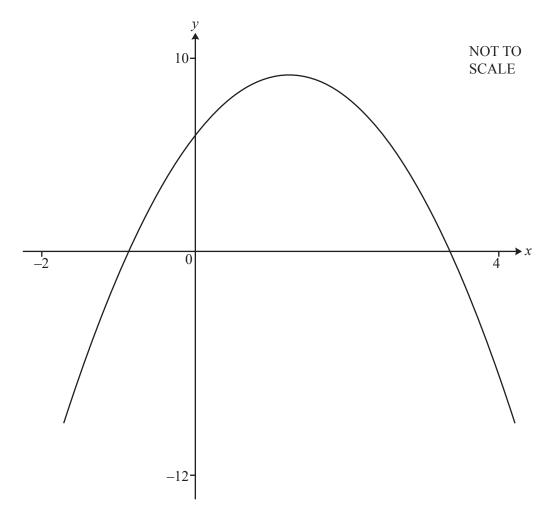


.....[1]

**(f)** Solve these simultaneous equations. You must show all your working.

$$2x - y = 9$$
$$3x + y = 16$$

Question 13 is printed on the next page.



The diagram shows the graph of y = f(x) where  $f(x) = -2x^2 + 5x + 6$  for  $-2 \le x \le 4$ .

(a) Use your calculator to find the zeros of f(x).

and	 [2]
 and	 L~J

**(b)** Use your calculator to find the co-ordinates of the local maximum.

(c) Write down the equation of the line of symmetry.

Permission to reproduce items where third-party owned material protected by copyright is included has been sought and cleared where possible. Every reasonable effort has been made by the publisher (UCLES) to trace copyright holders, but if any items requiring clearance have unwittingly been included, the publisher will be pleased to make amends at the earliest possible opportunity.

To avoid the issue of disclosure of answer-related information to candidates, all copyright acknowledgements are reproduced online in the Cambridge International Examinations Copyright Acknowledgements Booklet. This is produced for each series of examinations and is freely available to download at www.cie.org.uk after the live examination series.

Cambridge International Examinations is part of the Cambridge Assessment Group. Cambridge Assessment is the brand name of University of Cambridge Local Examinations Syndicate (UCLES), which is itself a department of the University of Cambridge.