

Cambridge International Examinations Cambridge International General Certificate of Secondary Education

	CANDIDATE NAME			
	CENTRE NUMBER		CANDIDATE NUMBER	
)	MATHEMATICS			0580/33
	Paper 3 (Core)			May/June 2018 2 hours
	Candidates answer	on the Question Paper.		2 110013
	Additional Materials	Electronic calculator Tracing paper (optional)	Geometrical instruments	

READ THESE INSTRUCTIONS FIRST

Write your Centre number, candidate number and name on all the work you hand in.

Write in dark blue or black pen.

You may use an HB pencil for any diagrams or graphs.

Do not use staples, paper clips, glue or correction fluid.

DO NOT WRITE IN ANY BARCODES.

Answer all questions.

If working is needed for any question it must be shown below that question.

Electronic calculators should be used.

If the degree of accuracy is not specified in the question, and if the answer is not exact, give the answer to three significant figures. Give answers in degrees to one decimal place.

For π , use either your calculator value or 3.142.

At the end of the examination, fasten all your work securely together.

The number of marks is given in brackets [] at the end of each question or part question. The total of the marks for this paper is 104.

This document consists of **15** printed pages and **1** blank page.



1 (a) The table shows the temperature at Lexford Station at 1000 each day for a week.

Day	Mon	Tue	Wed	Thu	Fri	Sat	Sun
Temperature (°C)	-3	4	-1	0	-5	2	1

- (i) Write down the day which had the coldest temperature.

..... min [3]

(ii) Each wheel on the train has a diameter of 1.8 m.

Work out the number of complete turns each wheel makes in travelling the 6.5 km.

......[4]

(c) A northbound train leaves Lexford Station every 30 minutes. A bus leaves Lexford Station every 45 minutes.

At 1140 a northbound train and a bus leave the station together.

Find the next time when this happens.

......[3]

Lexford	0914	0947	1021	1115	11 48
Crowton	0926	0959	1033	11 27	1200
Doniton Halt	0942	1015	1049	1143	1216
Mosshead	1001	1034	11 08	1202	1235

(d) Here is part of a timetable for trains going east to west from Lexford Station.

(i) Work out the number of minutes the 0914 train takes to travel from Lexford to Mosshead.

..... min [1]

(ii) Freda must arrive at Mosshead by 1130.

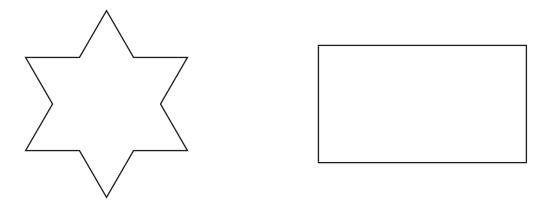
Write down the latest time she can catch a train from Lexford.

......[1]

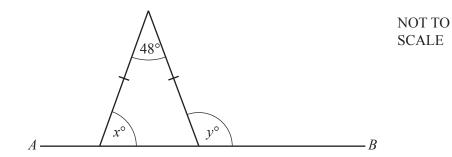
(e) 437 people go on a coach trip. Each coach seats 62 people.

How many coaches are needed?

2 (a) Draw all the lines of symmetry on each shape.



(b) The diagram shows an isosceles triangle and a straight line *AB*.



Find the value of *x* and the value of *y*.

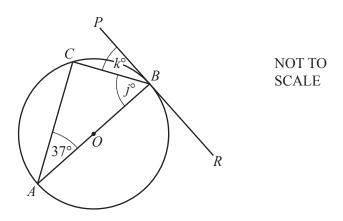
 $x = \dots$ $y = \dots$ [2]

[4]

(c) Find the size of one interior angle of a regular decagon.

.....[3]

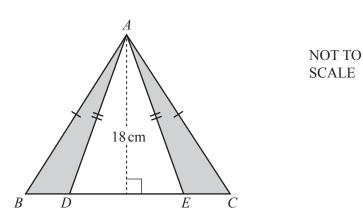
(d)



The points *A*, *B* and *C* lie on the circumference of a circle, centre *O*. *PBR* is a tangent to the circle and angle $BAC = 37^{\circ}$.

Find the value of *j* and the value of *k*.

(e)



ABC and *ADE* are isosceles triangles, each with perpendicular height 18 cm. BC = 35 cm and DE = 27 cm.

Find the total area of the two shaded parts of the diagram.

3 (a) A museum's opening times are shown in this table.

Day	Opening times
Monday to Thursday	0900 to 1700
Friday	0830 to 1800
Saturday	0900 to 1900
Sunday	Closed

Work out how many hours in a week the museum is open for.

..... hours [3]

(b) The table shows the cost of tickets for the museum.

	Cost
Adult	\$4.20
Senior (aged over 60)	\$2.80
Child (aged 5 to 15)	\$1.80
Child (aged under 5)	Free

The Reeve family visit the museum.

Mrs Reeve is aged 36, her father is 67, her mother is 65, and her three children are 2, 7 and 12.

Work out the total cost for these six people to visit the museum.

(c) Mrs Reeve buys 6 ice creams. Each ice cream costs \$1.30.

How much change does she receive from \$10?

\$.....[2]

(d) Last year, the museum had twenty seven thousand and fifty three visitors.

Write this number in figures.

......[1]

(e) In 2015, there were 12 400 visitors to the museum. In 2016, there were 14 100 visitors to the museum.

Calculate the percentage increase in the number of visitors from 2015 to 2016.

(f) The door to the museum has an 8-digit code to unlock it.

- The next odd number after 35 gives digits 1 and 2.
- The next prime number after 23 gives digits 3 and 4.
- The square root of 225 gives digits 5 and 6.
- The value of 2^6 gives digits 7 and 8.

Use this information to complete the door code. Digits 1 and 2 have been completed for you.

Digit	1	2	3	4	5	6	7	8
Code	3	7						

[3]

4 (a) Solve these equations.

(i) 3x = 18 $x = \dots [1]$ (ii) 8x - 15 = 6x + 2(b) Factorise. 5x - 15(c) Simplify. 2x - 6y + 3x + 2y[1] [1] [2]

(d) Find the value of 5u - 2v when u = 11 and v = -3.

......[2]

(e) Make p the subject of this formula. H = 7p - 3

(f) (i) Find the value of k when $x^{10} \div x^k = x^3$.

k = [1]

(ii) Find the value of *n* when $y^{10} \times y^n = 1$.

 $n = \dots [1]$

5 (a) Geoff keeps a record of the number of goals scored in the first eight games played by his football team.

	3	1	8	5	5 7	2	1	(5	
Fine	d									
(i)	the mode,									
(ii)	the range,								[1]
(iii)	the median.								[1]

.....[2]

(b) The table shows the number of goals scored by Geoff's team in each game during one season.

Number of goals	0	1	2	3	4	5	6	7	8
Number of games	5	7	8	10	6	4	5	3	2

(i) How many games did the team play?

......[1]

(ii) Work out the mean number of goals scored per game.

.....[3]

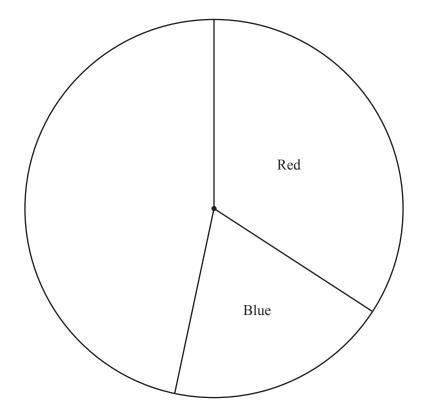
(c) Geoff asks some supporters to choose a new colour for the team's shirts. The results are to be shown in a pie chart. The table shows some of this information.

Colour	Frequency	Pie chart sector angle
Red	41	123°
Blue		69°
Green		
Other	18	54°

(i) Complete the table.

[3]

(ii) Complete the pie chart.

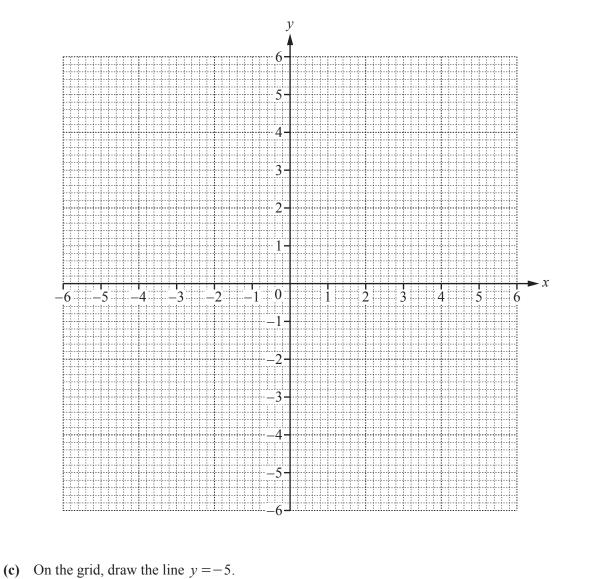


[1]

6 (a) Complete the table of values for $y = \frac{6}{x}$, $x \neq 0$.

x	-6	-4	-3	-2	-1	1	2	3	4	6
у		-1.5		-3			3		1.5	

(**b**) On the grid, draw the graph of $y = \frac{6}{x}$ for $-6 \le x \le -1$ and $1 \le x \le 6$.

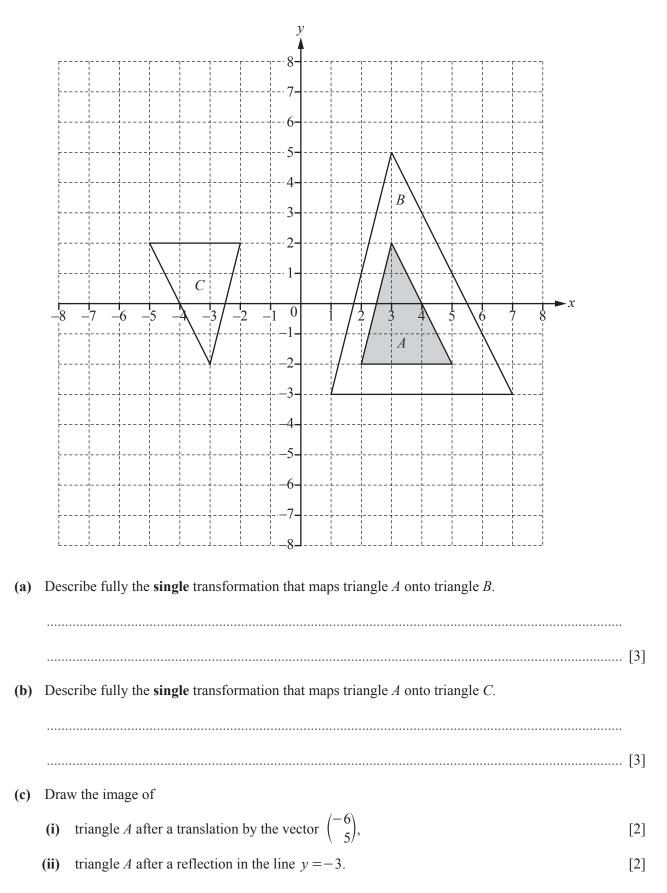


[4]

[3]

[1]

(d) Use your graph to solve the equation $\frac{6}{x} = -5$.



13

7 The diagram shows three triangles *A*, *B* and *C*.

[Turn over

8 (a) A bag contains 6 green balls, 5 red balls and 3 blue balls only. A ball is taken from the bag at random.

Find the probability that the ball is

(i) green,

.....[1]

- (ii) green or red,
- (iii) yellow.

......[1]

(b) Another bag contains brown balls, white balls, black balls and purple balls only. A ball is taken from this bag at random.

Colour	Brown	White	Black	Purple
Probability	0.46	0.22	0.14	

(i) Complete the table.

- (ii) Which colour is the most likely to be taken?
- (iii) There are 50 balls in this bag.

Work out the number of black balls.

[2]

9	(a)	The	se are the first four ter	ms of a se	quence.				
				8	15	22	29		
		(i)	Find the next term of	this seque	ence.				
									[1]
		(ii)	Describe the rule for	continuing	g this sec	luence.			
									[1]
		(iii)	Find an expression for	or the <i>n</i> th t	erm of th	nis sequence	е.		
									[2]
	(b)	Find	l the first three terms o	fanother	sequence	whose <i>n</i> th	term is n^2		. [2]
	(0)	1 110		i unotner	sequence				
								. ,	[2]
	(c)	Wri	te down an expression	for the <i>n</i> tl	h term of	this sequer	nce.		

1 8 27 64

.....[1]

BLANK PAGE

Permission to reproduce items where third-party owned material protected by copyright is included has been sought and cleared where possible. Every reasonable effort has been made by the publisher (UCLES) to trace copyright holders, but if any items requiring clearance have unwittingly been included, the publisher will be pleased to make amends at the earliest possible opportunity.

To avoid the issue of disclosure of answer-related information to candidates, all copyright acknowledgements are reproduced online in the Cambridge International Examinations Copyright Acknowledgements Booklet. This is produced for each series of examinations and is freely available to download at www.cie.org.uk after the live examination series.

Cambridge International Examinations is part of the Cambridge Assessment Group. Cambridge Assessment is the brand name of University of Cambridge Local Examinations Syndicate (UCLES), which is itself a department of the University of Cambridge.