

UNIVERSITY OF CAMBRIDGE INTERNATIONAL EXAMINATIONS International General Certificate of Secondary Education

CANDIDATE NAME					
CENTRE NUMBER		CANDIDATE NUMBER			
MATHEMATICS			0580/22		
Paper 2 (Extende	ed)		May/June 2011		
			1 hour 30 minutes		
Candidates answ	er on the Question Paper.				
Additional Materi	als: Electronic calculator Mathematical tables (optional)	Geometrical instruments Tracing paper (optional)			
READ THESE INSTRUCTIONS FIRST					

Write your Centre number, candidate number and name on all the work you hand in.
Write in dark blue or black pen.
You may use a pencil for any diagrams or graphs.
Do not use staples, paper clips, highlighters, glue or correction fluid.
DO NOT WRITE IN ANY BARCODES.
Answer all questions.

If working is needed for any question it must be shown below that question.

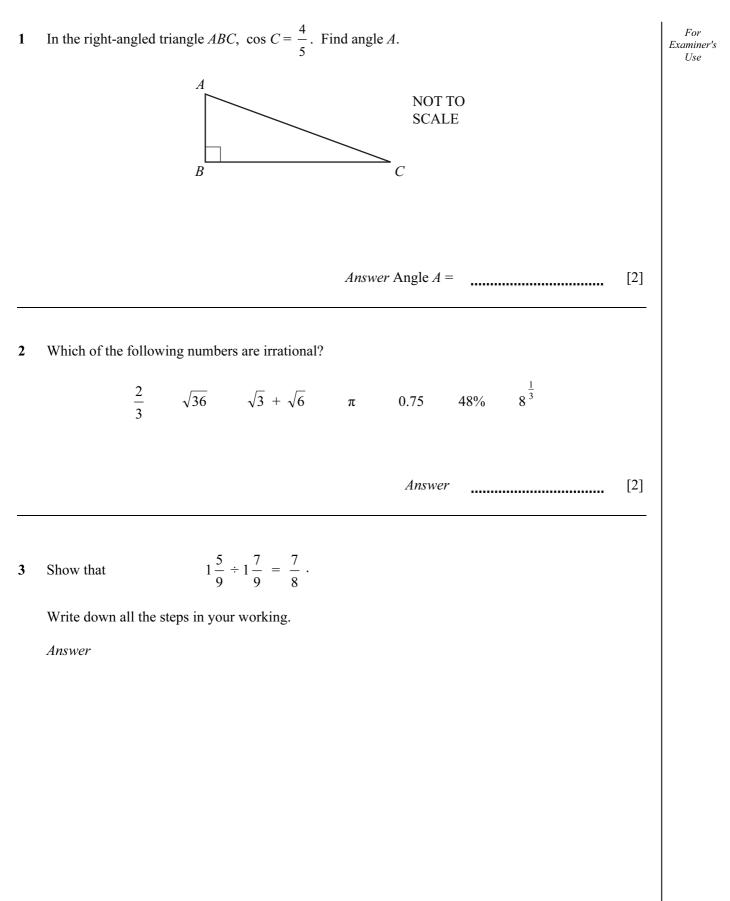
Electronic calculators should be used.

If the degree of accuracy is not specified in the question, and if the answer is not exact, give the answer to three significant figures. Give answers in degrees to one decimal place. For π , use either your calculator value or 3.142.

At the end of the examination, fasten all your work securely together. The number of marks is given in brackets [] at the end of each question or part question. The total of the marks for this paper is 70.

This document consists of **12** printed pages.





	3		
4	$\frac{3}{5}$		For Examiner's Use
	Which of the following could be a value of <i>p</i> ?		
	$\frac{16}{27}$ 0.67 60% $(0.8)^2$ $\sqrt{\frac{4}{9}}$		
	Answer	[2]	
5	A meal on a boat costs 6 euros (€) or 11.5 Brunei dollars (\$).		
	In which currency does the meal cost less, on a day when the exchange rate is $\[mathcal{e}\] = \[mathcal{s}\] 1.9037?$ Write down all the steps in your working.	[2]	
		[2]	
6	Use your calculator to find the value of $2^{\sqrt{3}}$. Give your answer correct to 4 significant figures.		
	Answer	[2]	

	4				
7	Solve the equation $4x + 6 \times 10^3 = 8 \times 10^4$.	For Examiner's			
	Give your answer in standard form.	Use			
	Answer $x =$ [3]	3]			
		-			
8	<i>p</i> varies directly as the square root of <i>q</i> . p = 8 when $q = 25$.				
	Find p when $q = 100$.				
	Answer $p = $ [3]	3]			
		-			
9	Ashraf takes 1500 steps to walk d metres from his home to the station. Each step is 90 centimetres correct to the nearest 10 cm.				
	Find the lower bound and the upper bound for <i>d</i> .				
	Answer $\leq d <$ [3]	3]			
		-			

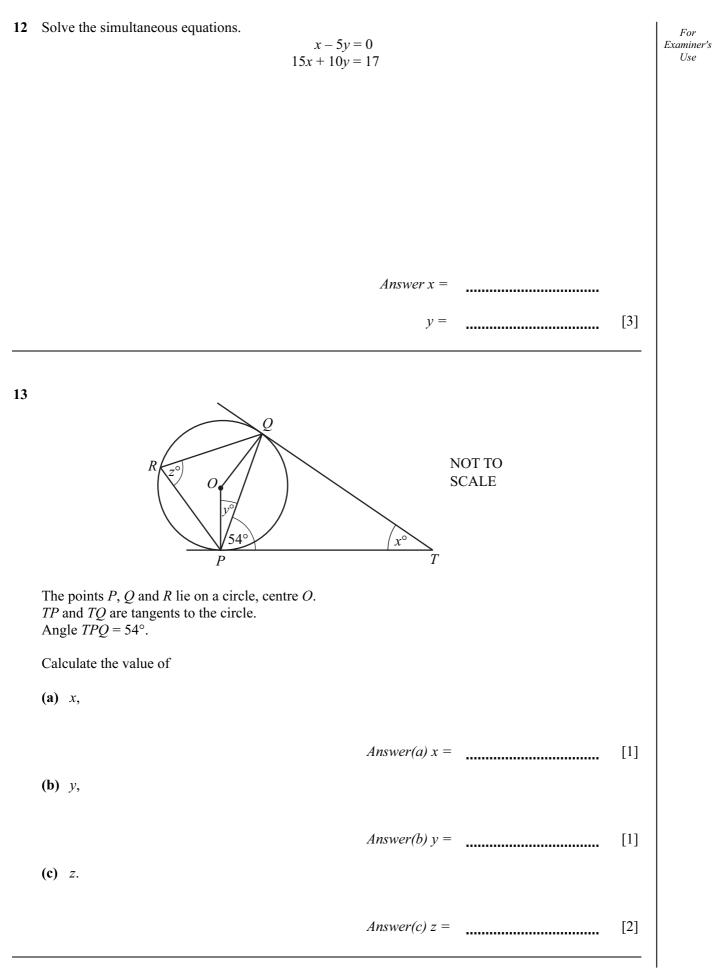
MonTueWedThuFriSatSunOpening time06000600060006000600(a)0800Closing time2200220022002200220022001300(a)The café is open for a total of 100 hours each week. Work out the opening time on Saturday.Answer(a)[2](b)The owner decides to close the café at a later time on Sunday. This increases the total number of hours the café is open by 4%. Work out the new closing time on Sunday.[1]Answer(b)(a)Rearrange the formula $c = \frac{4}{a-b}$ to make a the subject.	Opening time 0600 0600 0600 0600 0600 (a) 0800 Closing time 2200 2200 2200 2200 2200 2200 1300 (a) The café is open for a total of 100 hours each week. Work out the opening time on Saturday. Answer(a) [7] (b) The owner decides to close the café at a later time on Sunday. This increases the total number of hours the café is open by 4%. Work out the new closing time on Sunday. [7] (b) The owner decides to close the café at a later time on Sunday. This increases the total number of hours the café is open by 4%. [7] (b) The owner decides to close the café at a later time on Sunday. This increases the total number of hours the café is open by 4%. [7]								
Image: Closing time 2200 2200 2200 2200 2200 1300 (a) The café is open for a total of 100 hours each week. Work out the opening time on Saturday. Answer(a) [2] (b) The owner decides to close the café at a later time on Sunday. This increases the total number of hours the café is open by 4%. Work out the new closing time on Sunday. [4] (b) Answer(b) Answer(b) [1]	Image: Closing time 2200 2200 2200 2200 2200 1300 (a) The café is open for a total of 100 hours each week. Work out the opening time on Saturday. Answer(a) [7] (b) The owner decides to close the café at a later time on Sunday. This increases the total number of hours the café is open by 4%. Work out the new closing time on Sunday. [7] (b) The owner decides to close the café at a later time on Sunday. This increases the total number of hours the café is open by 4%. Work out the new closing time on Sunday. [7]		Mon	Tue	Wed	Thu	Fri	Sat	Sun
 (a) The café is open for a total of 100 hours each week. Work out the opening time on Saturday. <i>Answer(a)</i> [2] (b) The owner decides to close the café at a later time on Sunday. This increases the total number of hours the café is open by 4%. Work out the new closing time on Sunday. <i>Answer(b)</i> [1] 	 (a) The café is open for a total of 100 hours each week. Work out the opening time on Saturday. <i>Answer(a)</i> [7] (b) The owner decides to close the café at a later time on Sunday. This increases the total number of hours the café is open by 4%. Work out the new closing time on Sunday. <i>Answer(b)</i> [7] 	Opening time	0600	0600	0600	0600	0600	(<i>a</i>)	0800
Work out the opening time on Saturday. Answer(a)	Work out the opening time on Saturday. Answer(a)	Closing time	2200	2200	2200	2200	2200	2200	1300
Answer(b) [Answer(b) [(b) The owner of hours the	e opening tin decides to clo café is open	ne on Saturd ose the café by 4%.	ay. at a later tir	Answe			
		Rearrange the for	rmula $c = -\frac{1}{c}$	$\frac{4}{a-b}$ to make	e <i>a</i> the subje		r(b)		[

5

10 The table shows the opening and closing times of a café.

For Examiner's Use

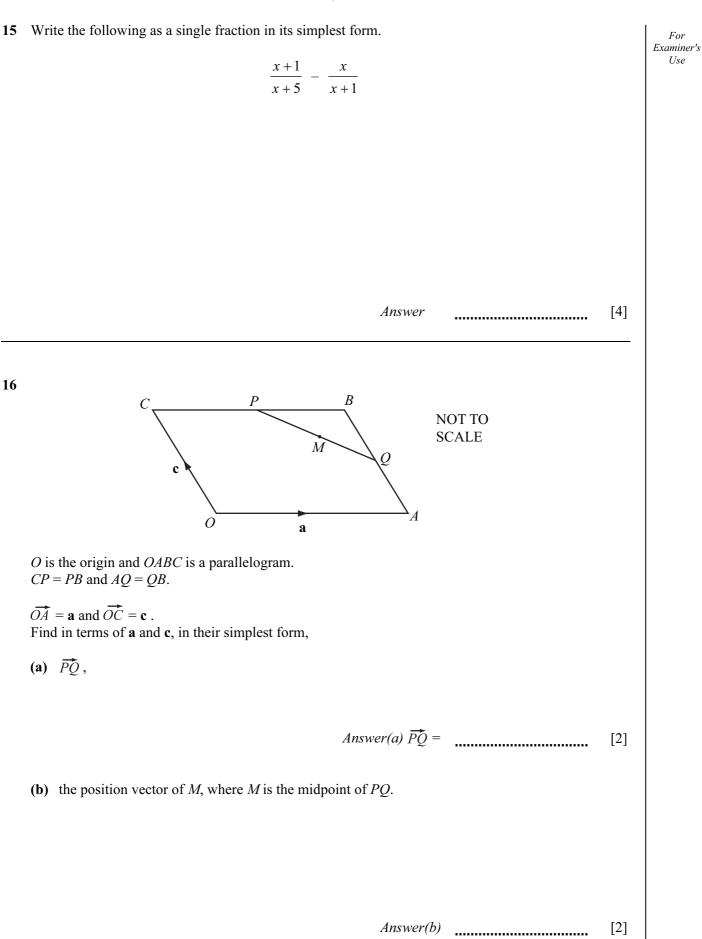
[Turn over

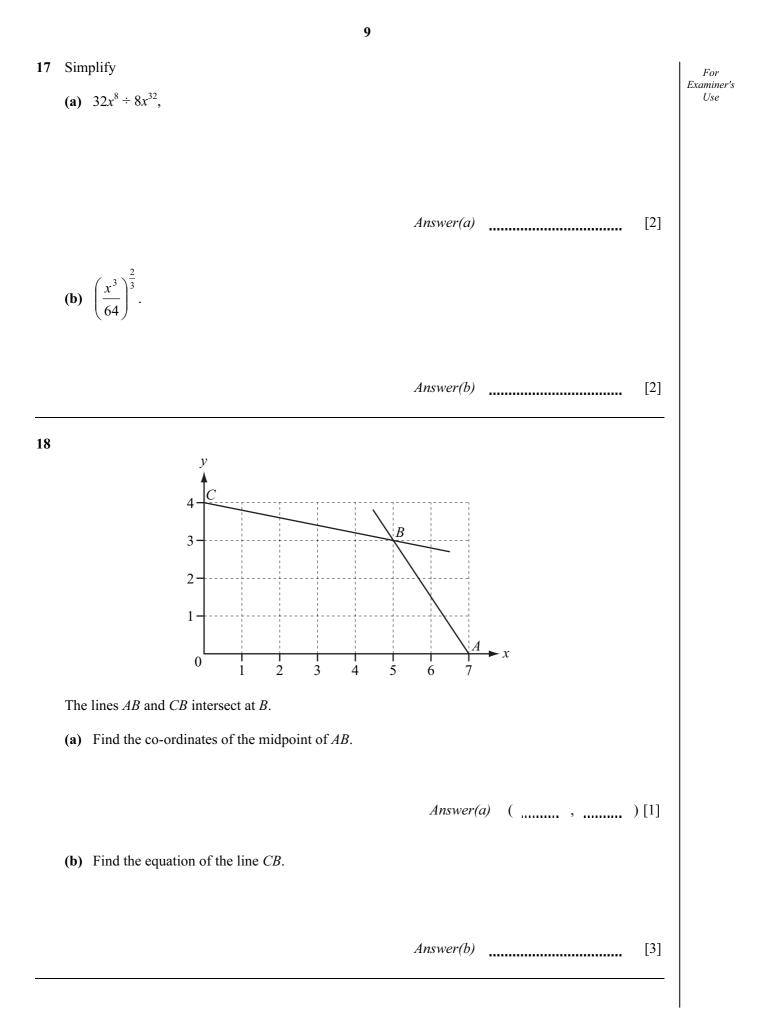


14 60 students recorded their favourite drink.

For

Use

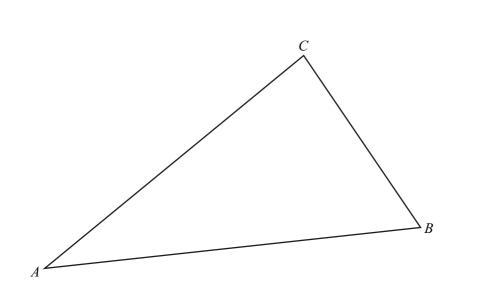


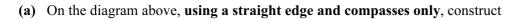


0580/22/M/J/11

19	f(x) = x^2 g(x) = 2^x h(x) = $2x - 3$ (a) Find g(3).		For Examiner's Use
	(b) Find hh(<i>x</i>) in its simplest form.	<i>Answer(a)</i> [1]	
	(c) Find $fg(x + 1)$ in its simplest form.	<i>Answer(b)</i> [2]	
		<i>Answer(c)</i> [2]	-







(i)	the bisector of angle ABC,	[2]
-----	----------------------------	-----

(ii) the locus of points which are equidistant from A and from B.	[2]
---	-----

(b) Shade the region inside the triangle which is nearer to A than to B and nearer to AB than to BC. [1]

Question 21 is printed on the next page.

 $\mathbf{B} = \begin{pmatrix} 6 \\ -4 \end{pmatrix}$

21 (a)

(i) Work out **AB**.

(ii) Work out **BA**.

Answer(a)(ii)

Answer(a)(i)

[2]

[2]

Find \mathbf{C}^{-1} , the inverse of \mathbf{C} .

 $(b) \quad \mathbf{C} = \begin{pmatrix} 3 & 1 \\ 1 & 1 \end{pmatrix}$

Answer(b)

[2]

 $\mathbf{A} = \begin{pmatrix} 2 & 3 \end{pmatrix}$

Examiner's Use

For

Permission to reproduce items where third-party owned material protected by copyright is included has been sought and cleared where possible. Every reasonable effort has been made by the publisher (UCLES) to trace copyright holders, but if any items requiring clearance have unwittingly been included, the publisher will be pleased to make amends at the earliest possible opportunity.

University of Cambridge International Examinations is part of the Cambridge Assessment Group. Cambridge Assessment is the brand name of University of Cambridge Local Examinations Syndicate (UCLES), which is itself a department of the University of Cambridge.