

## UNIVERSITY OF CAMBRIDGE INTERNATIONAL EXAMINATIONS General Certificate of Education Advanced Subsidiary Level and Advanced Level

	CANDIDATE NAME				
	CENTRE NUMBER			CANDIDATE NUMBER	
х 	PHYSICS				9702/35
	PH131C3				9702/33
	Paper 3 Advance	d Practical Skills 1		Oc	tober/November 2013
					2 hours
N	Candidates answer on the Question Paper.				
	Additional Materia	Is: As listed in the 0	Confidential Instructions.		
*	READ THESE IN	STRUCTIONS FIRST			

Write your Centre number, candidate number and name on all the work you hand in. Write in dark blue or black pen. You may use a pencil for any diagrams, graphs or rough working.

Do not use staples, paper clips, highlighters, glue or correction fluid. DO **NOT** WRITE IN ANY BARCODES.

Answer both questions.

You will be allowed to work with the apparatus for a maximum of one hour for each question. You are expected to record all your observations as soon as these observations are made, and to plan the presentation of the records so that it is not necessary to make a fair copy of them. You are reminded of the need for good English and clear presentation in your answers.

Electronic calculators may be used.

You may lose marks if you do not show your working or if you do not use appropriate units.

Additional answer paper and graph paper should be used only if it becomes necessary to do so.

At the end of the examination, fasten all your work securely together. The number of marks is given in brackets [] at the end of each question or part question.

For Examiner's Use		
1		
2		
Total		

This document consists of **11** printed pages and **1** blank page.



For Examiner's Use

## You may not need to use all of the materials provided.

- 1 In this experiment, you will investigate the motion of a swinging bob and a wooden rod.
  - (a) Measure and record the distance *L* between the end of the rod and the end of the hook as shown in Fig. 1.1.

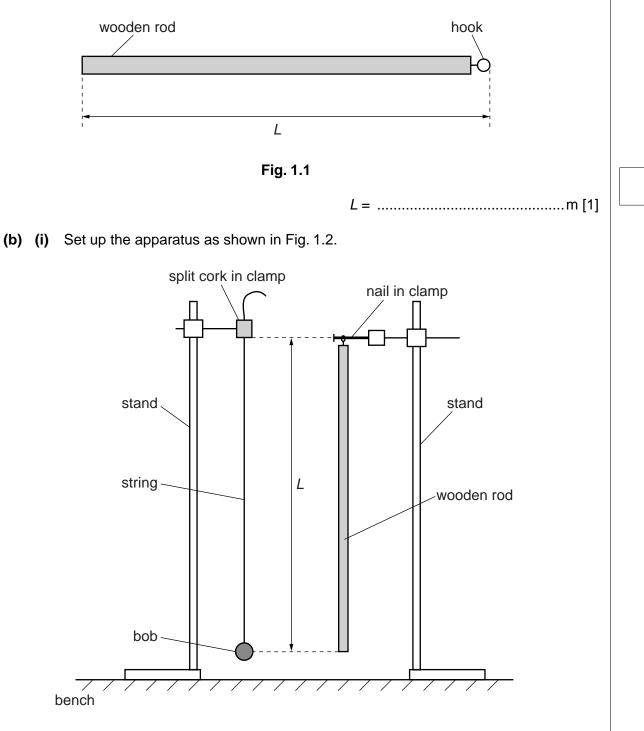
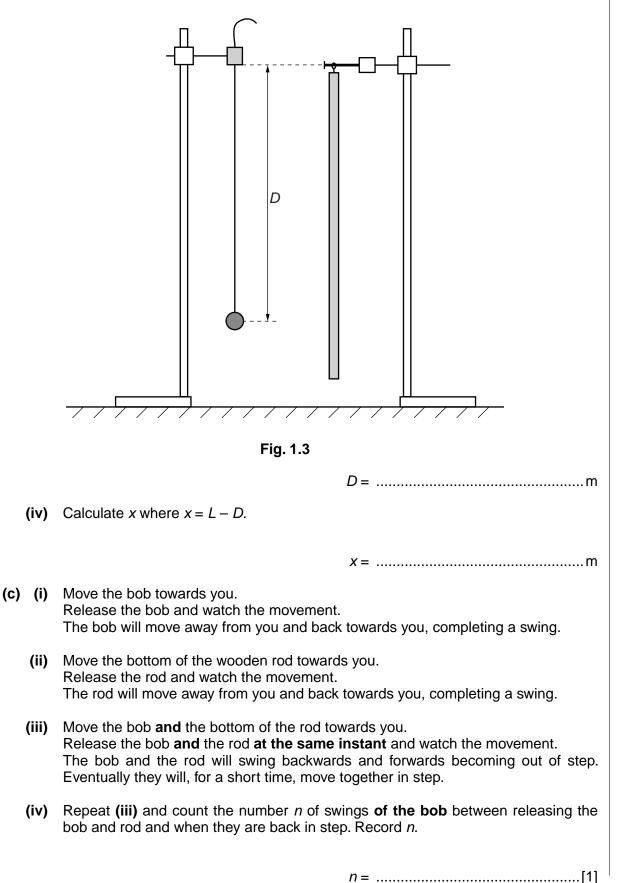


Fig. 1.2

The distance between the bottom of the split cork and the centre of the bob should be equal to the value of L in **(a)**.

- (ii) Reduce the distance between the bottom of the split cork and the centre of the bob by approximately 3 cm.
- (iii) Measure and record the distance *D* between the bottom of the split cork and the centre of the bob, as shown in Fig. 1.3.



9702/35/O/N/13

(d) Decrease D and repeat (b)(iii), (b)(iv) and (c)(iv) until you have six sets of values of D, x and n. Your values of *D* should be in the range  $D \ge 40$  cm. Include values of  $\left(\frac{n+1}{n}\right)^2$  in your table.


For Examiner's Use

[10]

(e)	(i)	Plot a graph of $\left(\frac{n+1}{n}\right)^2$ on the <i>y</i> -axis against <i>x</i> on the <i>x</i> -axis.	[3]
	(ii)	Draw the straight line of best fit.	[1]

- (ii) Draw the straight line of best fit.
- (iii) Determine the gradient and *y*-intercept of this line.

gradient = ..... *y*-intercept = ..... [2]



5

(f) The quantities *n* and *x* are related by the equation

$$\left(\frac{n+1}{n}\right)^2 = -Px + Q$$

where *P* and *Q* are constants.

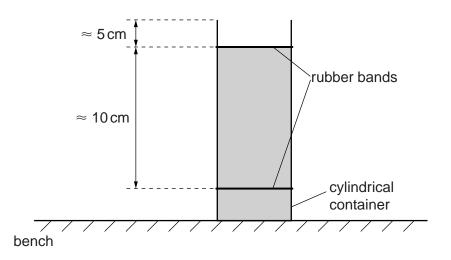
Use your answers in **(e)(iii)** to determine the values of *P* and *Q*. Give appropriate units.



For Examiner's Use

## You may not need to use all of the materials provided.

- 2 In this experiment, you will investigate the motion of a water-filled ball in a container of water.
  - (a) Place the rubber bands on the cylindrical container approximately 10 cm apart, as shown in Fig. 2.1. The top rubber band should be level with the surface of the water.





 (b) (i) You have been provided with a ball, a syringe and a beaker of water. Draw water from the beaker into the syringe and empty the contents into the hole in the ball. Determine the volume V<sub>0</sub> of water that is required to fill the ball.

 $(1 \text{ ml} = 1 \text{ cm}^3)$ 

You may have to fill the syringe more than once.

(ii) Describe how you determined the value of  $V_0$ .

.....

.....[1]

- (iii) Hold the ball so that no water leaks out and use the syringe to remove 5 cm<sup>3</sup> (5 ml) of water from the ball.
- (iv) Use the Blu-Tack to seal the hole in the ball to prevent the water escaping.

For Examiner's Use 8

Fig. 2.2

(ii) Release the ball. It will fall and then return to the surface. For Move the lower rubber band to the lowest position reached by the bottom of the ball Examiner's Use as shown in Fig. 2.3. Х 0 rubber band Т ı I Fig. 2.3 (iii) Measure and record the distance *x* between the rubber bands. (d) (i) Remove another  $5 \text{ cm}^3$  (5 ml) of water from the ball. (ii) Repeat (b)(iv), (b)(v), and (c).  $V = ..... cm^3$ *x* = ...... cm [3]

For Examiner's

Use

(e) It is suggested that the relationship between *x* and *V* is

 $x = kV^3$ 

where *k* is a constant.

(i) Using your data, calculate two values of *k*.

	first value of $k =$
	second value of <i>k</i> =
	[1]
(ii)	Justify the number of significant figures that you have given for your values of k.
	[1]
(iii)	Explain whether your results in <b>(e)(i)</b> support the suggested relationship.
	[1]

(f)	(i)	Describe four sources of uncertainty or limitations of the procedure for this experiment.	For Examiner's Use
		4	
	(ii)	Describe four improvements that could be made to this experiment. You may suggest the use of other apparatus or different procedures.	
		2.	
		3.	
		4	

## **BLANK PAGE**

Permission to reproduce items where third-party owned material protected by copyright is included has been sought and cleared where possible. Every reasonable effort has been made by the publisher (UCLES) to trace copyright holders, but if any items requiring clearance have unwittingly been included, the publisher will be pleased to make amends at the earliest possible opportunity.

University of Cambridge International Examinations is part of the Cambridge Assessment Group. Cambridge Assessment is the brand name of University of Cambridge Local Examinations Syndicate (UCLES), which is itself a department of the University of Cambridge.