

UNIVERSITY OF CAMBRIDGE INTERNATIONAL EXAMINATIONS General Certificate of Education

Advanced Subsidiary Level and Advanced Level

CANDIDATE NAME				
CENTRE NUMBER		CANDIDATE NUMBER		

PHYSICS 9702/33

Paper 3 Advanced Practical Skills 1

October/November 2013

2 hours

Candidates answer on the Question Paper.

Additional Materials: As listed in the Confidential Instructions.

READ THESE INSTRUCTIONS FIRST

Write your Centre number, candidate number and name on all the work you hand in.

Write in dark blue or black pen.

You may use a pencil for any diagrams, graphs or rough working.

Do not use staples, paper clips, highlighters, glue or correction fluid.

DO NOT WRITE IN ANY BARCODES.

Answer both questions.

You will be allowed to work with the apparatus for a maximum of one hour for each question.

You are expected to record all your observations as soon as these observations are made, and to plan the presentation of the records so that it is not necessary to make a fair copy of them.

You are reminded of the need for good English and clear presentation in your answers.

Electronic calculators may be used.

You may lose marks if you do not show your working or if you do not use appropriate units.

Additional answer paper and graph paper should be used only if it becomes necessary to do so.

At the end of the examination, fasten all your work securely together.

The number of marks is given in brackets [] at the end of each question or part question.

For Examiner's Use		
1		
2		
Total		

This document consists of 11 printed pages and 1 blank page.



You may not need to use all of the materials provided.

For Examiner's Use

- 1 In this experiment, you will determine the resistivity of a metal in the form of a wire.
 - (a) (i) Measure and record the diameter *d* of the short sample of wire that is attached to the card. You may remove the wire from the card.

(ii) Calculate the cross-sectional area A of the wire, in m², using the formula

$$A = \frac{\pi d^2}{4} \ .$$

 $A = \dots m^2$

(b) (i) Use the wire attached to the metre rule, one of the voltmeters and one of the resistors to set up the partial circuit shown in Fig. 1.1.

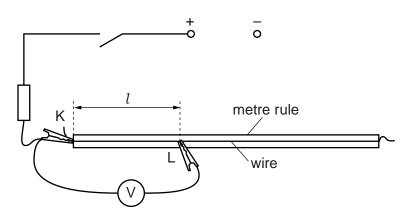


Fig. 1.1

There are two crocodile clips, one labelled K and the other labelled L. Place K and L so that the distance l between them is approximately 30 cm.

(ii) Measure and record the distance *l* between K and L.

l =m

(iii) Use the other resistor and the other voltmeter to complete the circuit shown in Fig. 1.2.

For Examiner's Use

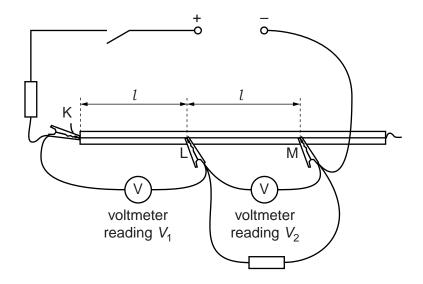


Fig. 1.2

- (iv) Place the crocodile clip M at a distance *l* from L. The value of *l* should be the same as in **(b)(ii)**.
- (c) (i) Switch on the power supply.
 - (ii) Record the voltmeter readings V_1 and V_2 as shown in Fig. 1.2.

$V_1 =$	 V
V ₀ =	 V
2	[1]

(iii) Switch off the power supply.

(d)	and	ange l and repeat (b)(ii) , (b)(iv) and (c) until you have six sets of readings of l , I V_2 . For each set of readings, distances KL and LM should both be l . ude values of $\frac{V_1}{V_2}$ in your table.	<i>V</i> ₁	For Examiner's Use
			0]	
(e)	(i)	Plot a graph of $\frac{V_1}{V_2}$ on the <i>y</i> -axis against <i>l</i> on the <i>x</i> -axis.	[3]	
	(ii)	Draw the straight line of best fit.	[1]	
	(iii)	Determine the gradient and <i>y</i> -intercept of this line.		
		gradient =		
		<i>y</i> -intercept =	 [2]	

5

For Examiner's Use

(f)	The	e quantities V_1 , V_2 and l are related by the equation $\frac{V_1}{V_2} = Pl + Q$	For Examiner's Use
	whe	ere <i>P</i> and <i>Q</i> are constants.	
	(i)	Use your answers in (e)(iii) to determine values for <i>P</i> and <i>Q</i> .	
	(ii)	P=	
		$ ho$ = Ω m [1]	

You may not need to use all of the materials provided.

For Examiner's Use

- 2 In this experiment, you will investigate the change in shape of a rubber band when masses are hung from it.
 - (a) Set up the apparatus as shown in Fig. 2.1.

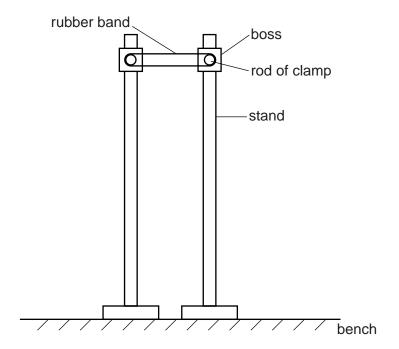


Fig. 2.1

The rods of the two clamps must be at the same height above the bench.

Position the stands so that the rubber band has no slack.

(b) Measure and record the mass *m* of the mass hanger.

m =		[1]		
-----	--	-----	--	--

(c) (i) Suspend the mass hanger from the centre of the lower part of the rubber band as shown in Fig. 2.2.

For Examiner's Use

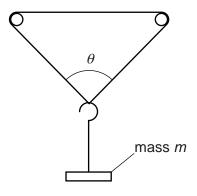


Fig. 2.2

(ii) Measure and record the angle θ as shown in Fig. 2.2.

$$\theta$$
 =[2]

(iii) Estimate the percentage uncertainty in your value of θ .

(iv) Calculate $\tan \frac{\theta}{2}$.

$$\tan \frac{\theta}{2} =$$
[1]

(v) Calculate $\tan^2 \frac{\theta}{2}$.

$$\tan^2\frac{\theta}{2} = \dots$$

© UCLES 2013

		9	
(d)	(i)	Add the slotted mass to the mass hanger. Measure and record the total mass \emph{m} of the mass hanger and slotted mass.	For Examiner's Use
	(ii)	$m = \dots [1]$ For this total mass, repeat (c)(i) , (c)(ii) , (c)(iv) and (c)(v) . $\theta = \dots$	
		$\tan \frac{\theta}{2} = \dots$ $\tan^2 \frac{\theta}{2} = \dots$	
(e)		move the slotted mass from the mass hanger. asure and record the angle θ .	
		θ =[1]	

(f)	It is	suggested that the relationship between m and θ is	For
		$m = \frac{k}{\tan^2 \frac{\theta}{2}}$	Examiner's Use
	whe	ere k is a constant.	
	(i)	Using your data, calculate two values of <i>k</i> .	
		first value of $k = \dots$	
		second value of $k = \dots$ [1]	
	(ii)	Justify the number of significant figures that you have given for your values of <i>k</i> .	
		[1]	
	(iii)	Explain whether your results in (f)(i) support the suggested relationship.	
		[1]	

(g)	(i)	Describe four sources of uncertainty or limitations of the procedure for this experiment.	For Examiner's Use
		1	
		2	
		3	
		4	
		[4]	
	(ii)	Describe four improvements that could be made to this experiment. You may suggest the use of other apparatus or different procedures.	
		1	
		2	
		3	
		4	
		[4]	

BLANK PAGE

Permission to reproduce items where third-party owned material protected by copyright is included has been sought and cleared where possible. Every reasonable effort has been made by the publisher (UCLES) to trace copyright holders, but if any items requiring clearance have unwittingly been included, the publisher will be pleased to make amends at the earliest possible opportunity.

University of Cambridge International Examinations is part of the Cambridge Assessment Group. Cambridge Assessment is the brand name of University of Cambridge Local Examinations Syndicate (UCLES), which is itself a department of the University of Cambridge.