

UNIVERSITY OF CAMBRIDGE INTERNATIONAL EXAMINATIONS General Certificate of Education Advanced Subsidiary Level and Advanced Level

Additional Materia	als: As listed in the Confidential Instructions.		
Candidates answ	er on the Question Paper.		
PHYSICS Advanced Practical Skills 1		Oct	9702/35 ober/November 2010 2 hours
CENTRE NUMBER		CANDIDATE NUMBER	
CANDIDATE NAME			

Write your Centre number, candidate number and name on all the work you hand in. Write in dark blue or black pen. You may use a soft pencil for any diagrams, graphs or rough working. Do not use staples, paper clips, highlighters, glue or correction fluid.

DO **NOT** WRITE IN ANY BARCODES.

Answer **both** questions.

You will be allowed to work with the apparatus for a maximum of one hour for each question. You are expected to record all your observations as soon as these observations are made, and to plan the presentation of the records so that it is not necessary to make a fair copy of them. You may lose marks if you do not show your working or if you do not use appropriate units.

Additional answer paper and graph paper should be used only if it becomes necessary to do so. You are reminded of the need for good English and clear presentation in your answers.

At the end of the examination, fasten all your work securely together. All questions in this paper carry equal marks.

For Examiner's Use				
1				
2				
Total				

This document consists of **10** printed pages and **2** blank pages.

bestexamhelp.com



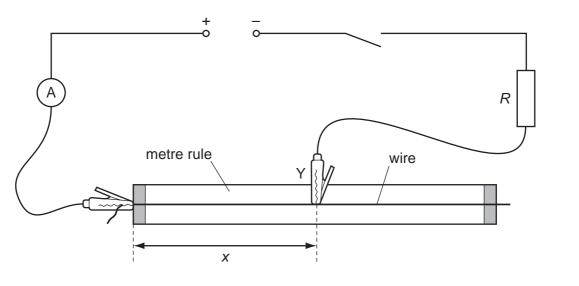
## **BLANK PAGE**

## You may not need to use all of the materials provided.

- 1 In this experiment, you will determine the resistivity of a metal in the form of a wire.
  - (a) (i) Measure and record the diameter *d* of the short sample of wire that is attached to the card. You may remove the wire from the card.
    - (ii) Calculate the cross-sectional area A of the wire using the formula

$$A=\frac{\pi d^2}{4}.$$

(b) (i) Set up the circuit shown in Fig. 1.1 and close the switch.





- (ii) Position the crocodile clip labelled 'Y' half-way along the wire.
- (iii) Measure and record the distance *x* of wire between the two crocodile clips, and the ammeter reading *I*.

*x* = .....


*d* = .....

*A* = .....

*I* = .....

For


Examiner's Use (c) Change x and repeat (b)(iii) until you have six sets of readings of x and *I*. Include values of  $\frac{1}{I}$  in your table. For Examiner's Use



- (d) (i) Plot a graph of  $\frac{1}{l}$  on the *y*-axis against *x* on the *x*-axis.
  - (ii) Draw the straight line of best fit.
  - (iii) Determine the gradient and y-intercept of this line.

gradient = .....

y-intercept = .....



(e) The quantities / and x are related by the equation

$$\frac{1}{I} = Mx + N$$

where M and N are constants and

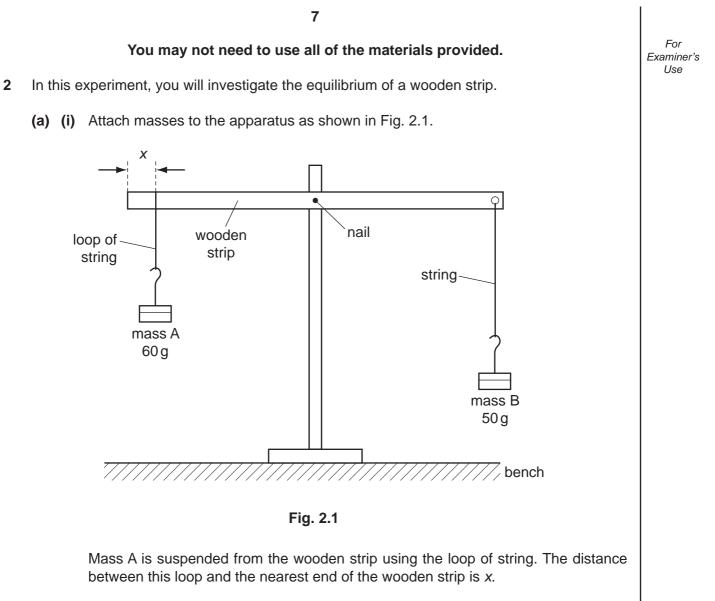
$$\frac{M}{N} = \frac{\rho}{AR}$$

where  $\rho$  is the resistivity of the material of the wire and the resistance *R* of the fixed resistor is given on a card.

Use your answers in (a)(ii) and (d)(iii) to determine a value for  $\rho$ .

For Examiner's Use

 $\rho$  = .....



(ii) Change *x* until the wooden strip is balanced and approximately parallel to the bench. Measure and record *x*.

*x* = .....

For Examiner's Use

(b) (i) Remove both masses. Thread the string for mass B over the pulley, and then attach the masses again, as shown in Fig. 2.2.

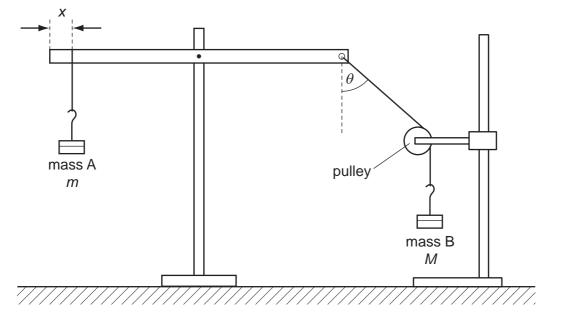


Fig. 2.2

- (ii) Transfer 10 g from mass A to mass B.
- (iii) With x at the same value as in (a)(ii), adjust the position of the pulley until the wooden strip is parallel to the bench. Measure and record the angle  $\theta$  that the string for mass B makes with the vertical, as shown in Fig. 2.2.

 $\theta = \dots$ 

(iv) Estimate the percentage uncertainty in your value of  $\theta$ .

percentage uncertainty = .....

	10	
(ii)	Justify the number of significant figures that you have given for your values of <i>k</i> .	For Examiner's Use
(iii)	Explain whether your results support the suggested relationship.	

	11		
(e)	(i)	Describe four sources of uncertainty or limitations of the procedure in this experiment.	For Examiner's Use
		1	030
		2	
		3	
		4	
	(ii)	Describe four improvements that could be made to this experiment. You may suggest the use of other apparatus or different procedures.	
		1	
		2	
		3	
		4	

## **BLANK PAGE**

12

Permission to reproduce items where third-party owned material protected by copyright is included has been sought and cleared where possible. Every reasonable effort has been made by the publisher (UCLES) to trace copyright holders, but if any items requiring clearance have unwittingly been included the publisher will be pleased to make amends at the earliest possible opportunity.

University of Cambridge International Examinations is part of the Cambridge Assessment Group. Cambridge Assessment is the brand name of University of Cambridge Local Examinations Syndicate (UCLES), which is itself a department of the University of Cambridge.