

Cambridge International Examinations

Cambridge International Advanced Subsidiary and Advanced Level


BIOLOGY 9700/35

Paper 3 Advanced Practical Skills 1

October/November 2018

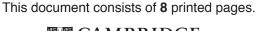
CONFIDENTIAL INSTRUCTIONS

Great care should be taken to ensure that any confidential information given, including the identity of material on microscope slides where appropriate, does not reach the candidates either directly or indirectly.



If you have any queries regarding these Confidential Instructions, please contact Cambridge stating the Centre number, the nature of the query and the syllabus number quoted above.

email: info@cie.org.uk phone: +44 1223 553554 fax: +44 1223 553558





Instructions for preparing apparatus

These instructions give details of the apparatus required by each candidate for each experiment in this paper. A summary of the questions that will be presented to the candidates is included, where appropriate, to allow the biology teacher to test the apparatus appropriately.

No access to the Question Paper is permitted in advance of the examination.

Candidates must be provided with a microscope with:

- eyepiece lens, $\times 10$ (equal to 16 mm or $\frac{2''}{3}$)
- low-power objective lens, $\times 10$ (equal to 16 mm or $\frac{2}{3}$ ")
- high-power objective lens, $\times 40$ (equal to 4 mm or $\frac{1}{6}$ ")
- eyepiece graticule fitted within the eyepiece and visible in focus at the same time as the specimen.

To avoid confusion, only the lenses specified above should be fitted in the microscopes to be used in the examination. Any lenses which are **not** $\times 10$ or $\times 40$ should be removed or replaced.

Each candidate must have uninterrupted use of the microscope for at least one hour.

Supervisors are advised to remind candidates that **all** substances in the examination should be treated with caution. Pipette fillers and suitable eye protection should be used where necessary.

In accordance with the COSHH (Control of Substances Hazardous to Health) Regulations, operative in the UK, a hazard appraisal of the examination has been carried out.

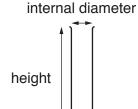
The following codes are used where relevant.

C corrosive MH moderate hazard

HH health hazard T acutely toxic

F flammable O oxidising

N hazardous to the aquatic environment



When small test-tubes are provided, it is expected that these are approximately 150 mm in height.

If other dimensions of apparatus are required, these will be specified.

© UCLES 2018

Confidential Instructions

For both questions

Each candidate will require:

- ruler, marked in mm
- clean and dry apparatus, e.g. glassware and syringes (without needles)
- solutions supplied in suitable beakers or containers for removal of the solutions using syringes
- fresh solutions, materials and rinsing water where appropriate.

More of the solutions should be available if requested by candidates.

If a candidate breaks any of the apparatus or loses any of the materials supplied, the matter should be rectified and a note made in the Supervisor's Report.

Solutions should be disposed of in accordance with local safety regulations.

Question 1

Each candidate will require:

materials and apparatus for each candidate	quantity	1
[MH][HH][C] 0.5% protease solution in a beaker or container, labelled E, provided at room temperature (see Preparation of materials)	at least 20 cm ³	
Milk in a beaker or container, labelled M , provided at room temperature (see Preparation of materials)	at least 50 cm ³	
5 cm ³ syringe, with the means to wash it out	1	
1 cm ³ syringe, with the means to wash it out	1	
Test-tubes, small, capacity 20–30 cm ³ , suitable for heating	5	
Test-tube rack, to hold 5 small test-tubes	1	
Test-tube holder, to hold hot test-tubes	1	
Beaker, capacity approximately 400 cm ³ , containing at least 300 cm ³ of water at below 30 °C, labelled Cold water	1	
Beaker, capacity approximately 400 cm ³ , containing a maximum of 200 cm ³ of water at 45–50 °C, labelled Water-bath	1	
Bunsen burner, bench mat, gauze and tripod to support water-bath	1	
Black card, approximately 10 cm × 10 cm	1	
Glass rod	1	
Thermometer, -10°C to 110°C	1	
Container with tap water, capacity approximately 200 cm ³ , labelled For washing	1	
Container, capacity approximately 200 cm ³ , labelled For waste	1	
Paper towels	8	
Glass marker pen (permanent)	1	
Stop-clock or timer showing seconds	1	
Suitable eye protection	1	

It is advisable to wear suitable eye protection when handling chemicals.

Preparation of materials

[MH][HH][C] (i) E, 0.5% protease solution

This is prepared by putting $0.5\,\mathrm{cm^3}$ of protease (supplied by Cambridge) in a beaker or container and making up to $100\,\mathrm{cm^3}$ with distilled water. Mix well.

(ii) M, milk

This is prepared by dissolving 1 g of dried milk powder in 200 cm³ of distilled water, then making up to 400 cm³ with distilled water whilst stirring.

Before the examination, test the activity of the enzyme by putting $1\,\mathrm{cm}^3$ of **E** and $3\,\mathrm{cm}^3$ of **M** in a test-tube at a temperature between $35-40\,^\circ\mathrm{C}$. The mixture should become clear within 120 seconds. If the time is longer than 120 seconds, dilute **M** and repeat the test.

If the mixture does not become completely clear in 120 seconds then replace the milk powder with a different brand.

Question 2

Each candidate will require:

(i) Microscope with an eyepiece graticule fitted into the eyepiece lens (as described on page 2)

For each candidate:

- the microscope **must** be set up on low power
- the slide must **not** be left on the stage of the microscope.

(ii) Slide L1

On receipt of the slides, please check that they are labelled **L1** and that no slides are broken. The material is **confidential** (so must **not** be disclosed to candidates) and the slides should **not** be viewed in advance of the examination.

The number of slides supplied by Cambridge will be equal to half the candidate entry.

Therefore, half the candidates should start on **Question 2** and the other candidates should start on **Question 1**.

SUPERVISOR'S REPORT

The Supervisor's Report is essential in order to allow the Examiners to assess all candidates as fairly as possible and should always be completed by every Centre.

During the examination, the Supervisor or other competent biologist (not the Invigilator), should follow the steps in **Question 1**, in order to obtain results for **1(a)(ii)**.

The Supervisor should use the same solutions as those provided to the candidates and work **out of the sight of the candidates**.

These results should be written in the Supervisor's Report, **not** on a spare Question Paper.

SEATING PLAN

Provide a **seating plan** of work benches, on separate paper, giving details of the places occupied by the candidates for **each question** using each candidate's number.

The Supervisor's Report and the seating plan should be enclosed with each packet of scripts.

MATERIALS TO BE SUPPLIED BY CAMBRIDGE

- Slide L1
- protease

RETURN OF EXAMINATION MATERIALS TO CAMBRIDGE

Immediately after the examination the microscope slides **must** be:

 returned to Cambridge in the containers in which they were received, using the self-adhesive label. The slides must **not** be included in the packet of scripts.

or

 purchased using the order form enclosed with the slides, which should be completed and returned to Cambridge. The order form must **not** be included in the packet of scripts.

Slides and boxes will be charged at the rate of £3 per slide plus £1 per box.

If the items are not returned or purchased by the deadline stated on the order form, they will be charged at £3.50 per slide plus £1 per box.

Permission to reproduce items where third-party owned material protected by copyright is included has been sought and cleared where possible. Every reasonable effort has been made by the publisher (UCLES) to trace copyright holders, but if any items requiring clearance have unwittingly been included, the publisher will be pleased to make amends at the earliest possible opportunity.

To avoid the issue of disclosure of answer-related information to candidates, all copyright acknowledgements are reproduced online in the Cambridge International Examinations Copyright Acknowledgements Booklet. This is produced for each series of examinations and is freely available to download at www.cie.org.uk after the live examination series.

Cambridge International Examinations is part of the Cambridge Assessment Group. Cambridge Assessment is the brand name of University of Cambridge Local Examinations Syndicate (UCLES), which is itself a department of the University of Cambridge.

© UCLES 2018

This form should be completed and sent with the scripts

SUPERVISOR'S REPORT

October/November 2018

The Supervisor or Teacher responsible for the subject should provide the following information.

1 Was any difficulty experienced in providing the necessary materials? If so, give brief details.

- 2 Give details of any difficulties experienced by particular candidates, giving names and candidate numbers. Reference should be made to:
 - (a) difficulties arising from faulty specimens or microscopes;
 - (b) accidents to apparatus or materials;
 - (c) assistance provided in case of colour blindness;
 - (d) any other information that is likely to assist the Examiner, especially if this cannot be discovered from the scripts.

All other cases of individual hardship, e.g. illness or disability, should be reported directly to Cambridge on the normal 'Special Consideration Form' as detailed in the Cambridge Handbook.

- During the examination, the Supervisor or other competent biologist (not the Invigilator) should follow the steps in **Question 1** in order to obtain results for **1(a)(ii)**. The Supervisor should use the same solutions as those provided to the candidates, and work **out of the sight of the candidates**. These results should be written on page 8, which should be enclosed with the candidates' scripts. If the scripts are in several packets, please ensure that a copy of the Supervisor's Report is enclosed with each packet of scripts.
- 4 Enclose a **seating plan** of work benches with the scripts, giving details of the candidate numbers for the places occupied by the candidates for **each question**.

Declaration (to be signed by the Supervisor)

The preparation	of this	practical	examination	has b	oeen	carried	out s	so as	to	maintain	the	security	of th	ne
examination.														

Signed
Name (in block capitals)
Centre number (of enclosed scripts)
Centre name

If scripts are despatched in more than one packet, it is essential that **each packet** includes a copy of the:

- relevant Supervisor's Report
- appropriate seating plan(s).

Temperature of examination room	°C
Results for Question 1(a)(ii)	