

Cambridge International Examinations

Cambridge International Advanced Subsidiary and Advanced Level


BIOLOGY 9700/34

Paper 3 Advanced Practical Skills 2

May/June 2016

CONFIDENTIAL INSTRUCTIONS

Great care should be taken to ensure that any confidential information given, including the identity of material on microscope slides where appropriate, does not reach the candidates either directly or indirectly.



If you have any problems or queries regarding these Instructions, please contact CIE

by e-mail: info@cie.org.uk by phone: +44 1223 553554 by fax: +44 1223 553558

stating the Centre number, the nature of the query and the syllabus number quoted above.



Instructions for preparing apparatus

These instructions give details of the apparatus required by each candidate for each experiment in this paper. A summary of the questions that will be presented to the candidates is included, where appropriate, to allow the biology teacher to test the apparatus appropriately. **No access to the Question Paper is permitted in advance of the examination.**

Candidates must be provided with a microscope with:

- Eyepiece lens, ×10 (equal to 16 mm or $\frac{2}{3}$ ")
- Low-power objective lens, x10 (equal to 16 mm or ^{2"})
- High-power objective lens, $\times 40$ (equal to 4 mm or $\frac{1}{6}$ ")
- Eyepiece graticule fitted within the eyepiece and visible in focus at the same time as the specimen.

To avoid confusion, Cambridge request that only the lenses specified above are fitted in the microscopes to be used in the examination. Any lenses which are **not** ×10 or ×40 should be removed or replaced.

Each candidate must have sole, uninterrupted, use of the microscope for at least one hour.

Supervisors are advised to remind candidates that **all** substances in the examination should be treated with caution. Pipette fillers and safety goggles should be used where necessary.

In accordance with the COSHH (Control of Substances Hazardous to Health) Regulations, operative in the UK, a hazard appraisal of the examination has been carried out.

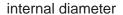
The following codes are used where relevant.

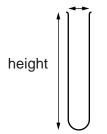
C = corrosive MH = moderate hazard

 $\mathbf{H}\mathbf{H}$ = health hazard \mathbf{T} = acutely toxic

F = flammable **O** = oxidising

N = hazardous to the aquatic environment





When small test-tubes are provided, it is expected that these are approximately 150 mm in height.

If other dimensions of apparatus are required, these will be specified in the Apparatus list.

Centres are reminded that they are **not** permitted to open the Question Paper envelopes before the examination. Centres should also refer to the Handbook for Centres.

If there are any difficulties with any aspect of setting up this practical examination that the Centre is not able to resolve, it is essential for Centres to contact the Product Manager as soon as possible by **e-mail** to <u>info@cie.org.uk</u>, by **fax** to +44 1223 553558 or by **phone** to +44 1223 553554.

© UCLES 2016 9700/34/CI/M/J/16

Confidential Instructions

No access to the Question Paper is permitted in advance of the examination.

In advance of the examination:

test the activity of the enzyme as instructed on page 5.

For both Questions

Each candidate will require:

- ruler, marked in mm
- clean and dry apparatus, e.g. glassware and syringes (without a needle)
- solutions supplied in a suitable beaker, or container, for removal of the solution using a syringe
- fresh solutions, materials and rinsing water where appropriate.

More of the solutions should be available if requested by candidates.

If a candidate breaks any of the apparatus, or loses any of the materials supplied, the matter should be rectified and a note made in the Supervisor's Report.

Solutions should be disposed of in accordance with local safety regulations.

Question 1

Each candidate will require:

apparatus and solutions for each candidate	quantity	1
Tap water to a depth of approximately 3 cm, in a test-tube, labelled Z	1	
[HH] 1.0% amylase solution in a beaker or container, labelled E , provided at room temperature (see instructions for preparation)	at least 10 cm ³	
1.0% starch solution in a beaker or container, labelled S , provided at room temperature (see instructions for preparation)	at least 40 cm ³	
[MH] 1 mol dm $^{-3}$ sulfuric acid in a beaker or container, labelled ${\bf A}$, provided at room temperature	at least 20 cm ³	
0.01% potassium manganate(VII) solution in a beaker or container, labelled P , provided at room temperature (see instructions for preparation)	at least 20 cm ³	
[N] lodine solution in a beaker or container, labelled iodine , provided at room temperature and kept out of direct sunlight (see instructions for preparation), with a dropping pipette or means to remove it	at least 30 cm ³	
10 cm ³ syringes with the means to wash them out	2	
3 cm ³ or 5 cm ³ syringes with the means to wash them out	2	
Beaker or container, capacity sufficient to hold approximately 100 cm ³ solution	1	
Test-tubes, small	4	
Test-tube rack to hold 5 test-tubes	1	
Glass rod	1	
Spotting tile or white tile	1	
Thermometer, -10°C to 110°C	1	
White card, approximately 10 cm by 10 cm	1	
Container with tap water (approximately 200 cm ³), labelled For washing	1	
Container, (capacity approximately 200 cm ³), labelled For waste	1	
Paper towels	8	
Glass marker pen	1	
Stopclock or timer showing seconds	1	
Suitable eye protection	1	

It is advisable to wear suitable eye protection when handling chemicals.

Preparation of solutions

[HH] (i) E, 1.0% amylase solution

This is prepared by putting 1 cm³ of amylase solution (supplied by Cambridge) into a beaker and making up to 100 cm³ with distilled water and mixing well.

E must be prepared immediately before the examination and be at room temperature.

(ii) S, 1.0% starch solution

This is prepared by putting 1 g of starch into 25 cm³ of warm distilled water in a beaker and mixing to a paste, making up to 100 cm³ with boiling distilled water. Mix well and allow to cool.

Test the activity of E in advance of the examination

- Put 5 cm³ of 1.0% starch solution into a beaker and add 3 cm³ of 1.0% amylase solution.
- Test the mixture after 10 minutes with iodine solution which should not change colour.

[MH](iii) A, 1.0 mol dm⁻³ sulfuric acid

This is prepared from (98%) sulfuric acid, by adding 55 cm³ of this sulfuric acid to 500 cm³ of distilled water and making up to 1 dm³ with distilled water.

This is an exothermic reaction, add the acid to the water.

(iv) P, 0.01% potassium manganate(VII) solution

This is prepared by putting 1.0 g of potassium manganate(VII) into a beaker and making up to 100 cm³ with distilled water. This makes a 1.0% solution.

Then put 1 cm³ of this 1.0% solution into a beaker and make up to 100 cm³ with distilled water.

This solution must be made up immediately before the start of the examination and kept out of sunlight.

[N] (v) iodine, iodine solution $(0.01 \text{ mol dm}^{-3})$

This is prepared by firstly making a 0.1 mol dm⁻³ iodine solution.

Put 8g of potassium iodide into a beaker or container. Moisten the potassium iodide with a few drops of water. Add 2.54g of iodine to the potassium iodide and stir well. Make up to 100 cm³ adding small volumes of distilled water and stir well. Continue to stir until the iodine has dissolved.

Then put 10 cm³ of **this** iodine solution (0.1 mol dm⁻³) into a beaker or container and make up to 100 cm³ with distilled water, this makes the 0.01 mol dm⁻³ required for candidates.

This solution must be made up immediately before the start of the examination and kept out of sunlight.

Question 2

Each candidate will require:

(i) Slide N1

On receipt of the slides, please check that they are labelled **N1** and that no slides are broken. The material is **confidential** (so **must not** be disclosed to candidates) and the slides should **not** be viewed in advance of the examination.

The number of slides supplied by Cambridge will be equal to half the candidate entry.

Therefore, half the candidates should start on **Question 2** and the other candidates should start on **Question 1**.

(ii) Microscope (as described on page 2)

For each candidate:

- the microscope **must** be set up on low power
- the slide must **not** be left on the stage of the microscope.

SUPERVISOR'S REPORT

The Supervisor's Report is essential in order to allow the Examiners to assess all candidates as fairly as possible and should always be completed by every Centre.

During the examination, the Supervisor or other competent biologist (not the Invigilator) should follow the steps in **Question 1**, in order to obtain results for **1(c)(ii)**.

The Supervisor should use the same solutions as those provided to the candidates and work **out of the sight of the candidates**.

These results should be written in the Supervisor's Report, **not** on a spare Question Paper.

SEATING PLAN

Provide a **seating plan** of work benches, on separate paper, giving details of the places occupied by the candidates for **each question** using each candidate's number.

The Supervisor's Report and the candidates' seating plan should be enclosed with each packet of scripts.

© UCLES 2016 9700/34/CI/M/J/16

MATERIALS TO BE SUPPLIED by CAMBRIDGE

- Amylase (fungal)
- Slide N1

RETURN OF EXAMINATION MATERIALS TO CAMBRIDGE

Immediately after the examination the microscope slides must be:

 returned to Cambridge in the containers in which they were received, using the self-adhesive label. The slides must **not** be included in the packet of scripts.

or

 purchased using the order form enclosed with the slides, which should be completed and returned to Cambridge. The order form must **not** be included in the packet of scripts.

Slides and boxes will be charged at the rate of £3 per slide and £1 per box. If the items are not returned or purchased by the deadline stated on the order form, they will be charged at £3.50 per slide plus £1 per box.

BLANK PAGE

BLANK PAGE

10

BLANK PAGE

Permission to reproduce items where third-party owned material protected by copyright is included has been sought and cleared where possible. Every reasonable effort has been made by the publisher (UCLES) to trace copyright holders, but if any items requiring clearance have unwittingly been included, the publisher will be pleased to make amends at the earliest possible opportunity.

To avoid the issue of disclosure of answer-related information to candidates, all copyright acknowledgements are reproduced online in the Cambridge International Examinations Copyright Acknowledgements Booklet. This is produced for each series of examinations and is freely available to download at www.cie.org.uk after the live examination series.

Cambridge International Examinations is part of the Cambridge Assessment Group. Cambridge Assessment is the brand name of University of Cambridge Local Examinations Syndicate (UCLES), which is itself a department of the University of Cambridge.

This form should be completed and sent with the scripts.

SUPERVISOR'S REPORT

May/June 2016

The Supervisor or Teacher responsible for the subject should provide the following information.

- 1 Was any difficulty experienced in providing the necessary materials? If so, give brief details.
- **2** Give details of any difficulties experienced by particular candidates, giving names and candidate numbers. Reference should be made to:
 - (a) difficulties arising from faulty specimens or microscopes;
 - (b) accidents to apparatus or materials;
 - (c) assistance provided in case of colour blindness;
 - (d) any other information that is likely to assist the Examiner, especially if this cannot be discovered from the scripts.

All other cases of individual hardship, e.g. illness or disability, should be reported direct to Cambridge on the 'Special Consideration Form' as detailed in the Handbook for Centres.

- During the examination, the Supervisor or a competent biologist should follow the steps in **Question 1** in order to obtain results for **1(c)(ii)**. The Supervisor should use the same solutions as those provided to the candidates and work **out of the sight of the candidates**. These results should be written on page 12, which should be enclosed with the candidates' scripts. If the scripts are in several packets, please ensure that a copy of the Supervisor's Report is enclosed with each packet of scripts.
- 4 Enclose a **seating plan** of work benches with the scripts, giving details of the candidate numbers for the places occupied by the candidates for **each question**.

Declaration (to be signed by the Principal or the Examinations Officer)

The preparation of this practical examination has been carried out so as to maintain the security of the examination.
Signed
Name (in block capitals)
Centre number (of enclosed scripts)
Centre name

If scripts are despatched in more than one envelope, it is essential that **each envelope** includes a copy of the:

- relevant Supervisor's Report
- appropriate seating plan(s).

Temperature of examination room) (
Results for Question 1(c)(ii)	



© UCLES 2016 9700/34/CI/M/J/16